
- 1 DRAFT Recovery Strategy for the
- ² Lake Whitefish
- 3 (Coregonus clupeaformis)
- 4 Opeongo Lake large- and small-bodied
- 5 populations
- 6 in Ontario





9

7

8

10 **Recommended citation**

- 11 Consiglio, J., T. Knight, and A. McCrum. 2023. DRAFT Recovery Strategy for the Lake
- 12 Whitefish (*Coregonus clupeaformis*) Opeongo Lake large- and small-bodied
- 13 populations in Ontario. Ontario Recovery Strategy Series. Prepared for the Ministry of
- 14 the Environment, Conservation and Parks, Peterborough, Ontario. v + 52 pp.
- 15 Cover illustration: Drawing by Paul Vecsei.
- 16 © King's Printer for Ontario, 2023
- 17 ISBN [MECP will insert prior to final publication.]
- 18 Content (excluding illustrations) may be used without permission, with appropriate credit 19 to the source.
- 20 Cette publication hautement spécialisée « Recovery strategies prepared under the
- 21 Endangered Species Act, 2007 », n'est disponible qu'en anglais en vertu du Règlement
- 22 411/97 qui en exempte l'application de la Loi sur les services en français. Pour obtenir
- 23 de l'aide en français, veuillez communiquer avec <u>recovery.planning@ontario.ca</u>.

24 Authors

- 25 Jessica Consiglio Terrastory Environmental Consulting Inc.
- 26 Tristan Knight Terrastory Environmental Consulting Inc.
- 27 April McCrum Terrastory Environmental Consulting Inc.

28 Acknowledgments

29 Several professional biologists, park staff and researchers contributed valuable

- 30 information and insights in support of this recovery strategy. This includes Trevor Middel
- 31 (Ministry of Natural Resources and Forestry), Dr. Nicholas Mandrak (University of
- 32 Toronto), Julia Colm (Fisheries and Oceans Canada), Dr. Andrew Drake (Fisheries and
- 33 Oceans Canada), Adam Challice (Ministry of Natural Resources and Forestry), Dr. Mark
- 34 Ridgway (Ministry of Natural Resources and Forestry/University of Toronto), Charlotte
- 35 Ward (University of Guelph), Mary Burridge (Royal Ontario Museum), Erling Holm
- 36 (Royal Ontario Museum), Dr. Erin Dunlop (Ministry of Natural Resources and
- 37 Forestry/Trent University), Jennifer Hoare (Ontario Parks), Paul Gelok (Ontario Parks),
- 38 Nick Lacombe (Ontario Parks) and Lesley Baird (Ontario Parks).

39 **Declaration**

- 40 The recovery strategy for the Lake Whitefish (*Coregonus clupeaformis*) Opeongo Lake
- 41 large- and small-bodied populations was developed in accordance with the
- 42 requirements of the *Endangered Species Act, 2007* (ESA). This recovery strategy has
- 43 been prepared as advice to the Government of Ontario, other responsible jurisdictions
- 44 and the many different constituencies that may be involved in recovering the species.
- 45 The recovery strategy does not necessarily represent the views of all individuals who
- 46 provided advice or contributed to its preparation, or the official positions of the
- 47 organizations with which the individuals are associated.
- 48 The recommended goals, objectives and recovery approaches identified in the strategy
- 49 are based on the best available knowledge and are subject to revision as new
- 50 information becomes available. Implementation of this strategy is subject to
- 51 appropriations, priorities and budgetary constraints of the participating jurisdictions and
- 52 organizations.
- 53 Success in the recovery of this species depends on the commitment and cooperation of
- 54 many different constituencies that will be involved in implementing the directions set out
- 55 in this strategy.

56 **Responsible jurisdictions**

- 57 Ministry of the Environment, Conservation and Parks
- 58 Fisheries and Oceans Canada

59 **Executive summary**

60 Lake Whitefish (Coregonus clupeaformis) is a freshwater member of the family

61 Salmonidae (Trouts and Salmons) occupying deep, coldwater lakes. It is silvery overall

62 in colour with a greenish-brown back, whitish underside, and overhanging snout (an

adaptation to bottom-feeding). Lake Whitefish populations across North America exhibit

64 a remarkable range and variability of physical characters, and uniqueness in life history,

65 which in rare cases has given rise to physically distinct and reproductively isolated

66 "species pairs" within the same waterbody.

67 The presence of separate large- and small-bodied populations of Lake Whitefish in

- 68 Opeongo Lake was first reported in 1943. Attributing a particular specimen of Lake
- 69 Whitefish from Opeongo Lake to either the large- or small-bodied form often requires
- knowledge of several traits including (i) age, (ii) reproductive status, and (iii) length. The

71 large- and small-bodied populations of Lake Whitefish in Opeongo Lake are each listed

as threatened on the Species at Risk in Ontario List (Ontario Regulation 230/08) and

are found only in Opeongo Lake, Algonquin Provincial Park, Ontario.

74 Lake Whitefish has historically been captured throughout Opeongo Lake in each of its

four basins. Limited records from shallower bays reflect unsuitable oxythermal (i.e.,

76 oxygen and temperature) conditions during the summer. Studies have found that the

77 likelihood of Lake Whitefish occupancy in Opeongo Lake during summer is greatest

where temperatures range between 7.7 to 13.6 °C at depths between approximately 10and 29 m.

80 Opeongo Lake is situated within a protected area (Algonquin Provincial Park) managed

81 for the purposes of maintaining natural and cultural landscapes and supporting low-

82 intensity recreational opportunities. Maintenance of ecological integrity is also the first

83 priority for all planning and management of Ontario's provincial parks per the *Provincial*

84 Parks and Conservation Reserves Act, 2006. As a result, Lake Whitefish in Opeongo

Lake are not considered vulnerable to habitat deterioration resulting from threats that

86 emerge from human settlement and/or natural resource exploitation. The primary

threats to the survival and recovery of Lake Whitefish in Opeongo Lake (listed in orderof severity) include:

89 accidental introduction of invasive aquatic invertebrates, particularly Spiny 90 Water Flea (Bythotrephes longimanus) 91 accidental or purposeful introduction of nonindigenous/predatory fish, • 92 particularly Rainbow Smelt (Osmerus mordax) and Northern Pike (Esox 93 lucius) 94 human-induced climate change, which may reduce habitat quantity, increase • 95 egg mortality, reduce prey availability, and increase the potential for harmful algal blooms 96 97 incidental angler by-catch, the likelihood and intensity of which is low •

It is generally believed that there are no confirmed limiting factors which pose a
 meaningful risk to the maintenance of self-sustaining populations of Lake Whitefish

- 100 (both forms) in Opeongo Lake at this time. Upon further study, it may be determined
- 101 that certain factors are indeed limiting for Lake Whitefish in Opeongo Lake, but only
- 102 under restricted conditions.

103 Despite considerable historical and recent research interest, there are several gaps in

- 104 current knowledge surrounding Lake Whitefish in Opeongo Lake that would benefit from
- further research and assessment. Most existing records represent large-bodied
 individuals due to biases introduced through sampling methodologies (i.e., gillnet mesh
- 107 size). Knowledge gaps include precise population estimates and trends, changes in
- 108 habitat use across seasons and life stages, locations of spawning habitat, larval life-
- 109 history, and predator-prey interactions.
- 110 The recommended long term recovery goal for Lake Whitefish (large- and small-bodied
- 111 populations) in Opeongo Lake is to maintain self-sustaining populations of both forms.
- 112 Recommended protection and recovery objectives are as follows:
- 113 1. Minimize risk of introducing aquatic invasive and predatory species.
- 114 2. Refine population abundance estimates and project trends.
- 1153. Clarify patterns in habitat occupancy for all life stages to inform habitatprotection.
- 117 4. Clarify trophic niche and diet to inform recovery efforts.
- 118 5. Monitor key water quality parameters to inform recovery efforts.
- 1196. Promote awareness of large- and small-bodied Lake Whitefish in Opeongo120Lake and the threats facing them.

121 Given significant knowledge gaps in life history and habitat occupation – both for Lake 122 Whitefish in Opeongo Lake generally and the large- and small bodied forms individually 123 - a habitat regulation may not be required at this time. Should a habitat regulation be 124 developed in the future, it is recommended to include all portions of Opeongo Lake 125 consisting of rocky shoals 10 to 50 m offshore with depths ranging from 3 to 5 m (i.e., 126 suitable spawning and nursery habitat) and deep water areas with water depths ranging 127 from 6 to 32 m (i.e., suitable feeding habitat for juveniles and adults). Implementation of 128 the recovery approaches outlined herein will help to clarify the geospatial limits of Lake 129 Whitefish habitat in Opeongo Lake and support future management, protection, and 130 recovery of the species pair.

131

132 Table of contents

133	Recom	mended citation	i
134	Author	S	i
135		wledgments	
136	Declara	ation	ii
137		nsible jurisdictions	
138		ive summary	
139	1.0 E	Background information	
140	1.1	Species assessment and classification	
141	1.2	Species description and biology	
142	1.3	Distribution, abundance and population trends	
143	1.4	Habitat needs	
144	1.5	Limiting factors	
145	1.6	Threats to survival and recovery	
146	1.7	Knowledge gaps	
147	1.8	Recovery actions completed or underway	
148	2.0 F	Recovery	27
149	2.1	Recommended recovery goal	27
150	2.2	Recommended protection and recovery objectives	27
151	2.3	Recommended approaches to recovery	
152	2.4	Area for consideration in developing a habitat regulation	
153		ıry	
154	List of	abbreviations	
155	Refere	nces	
156	Person	al communications	51

157 List of figures

158	Figure 1. Photographs of Lake Whitefish from Opeongo Lake in Ontario
159	Figure 2. Physiography of the Opeongo Lake watershed
160	Figure 3. Historical and current records of Lake Whitefish (large- and small-bodied
161	populations) in Opeongo Lake

162 List of tables

163	Table 1. Morphological and biological differences between the large- and small-bodied
164	forms of Lake Whitefish in Opeongo Lake as reported by Kennedy (1943) 5
165	Table 1. Morphological and biological differences between the large- and small-bodied
166	forms of Lake Whitefish in Opeongo Lake based on unpublished MNRF data
167	from the 2010s (as reported in Colm and Drake 2022)
168	Table 2. Life stages of Lake Whitefish (adapted and simplified from Colm and Drake
169	2022)
170	Table 3. Recommended approaches to recovery of the Opeongo Lake large- and small-
171	bodied populations of Lake Whitefish in Ontario.

172 **1.0 Background information**

173 **1.1 Species assessment and classification**

- 174 The following list provides assessment and classification information for the Lake
- 175 Whitefish (*Coregonus clupeaformis*) Opeongo Lake large- and small-bodied
- 176 populations. Note: The glossary provides definitions for abbreviations and technical
- 177 terms in this document.
- SARO List Classification: Threatened
- SARO List History: Threatened (2022)
- COSEWIC Assessment History: Threatened (2018)
- SARA Schedule 1: No schedule, no status
- Conservation Status Rankings: G-rank: G5TNRQ; N-rank: NU; S-rank: SU

183 **1.2 Species description and biology**

184 Species description

185 Lake Whitefish (Coregonus clupeaformis) is a freshwater member of the family Salmonidae (Trouts and Salmons), subfamily Coregoninae (freshwater whitefishes). It 186 was originally described by S. L. Mitchill in 1818 as Salmo clupeaformis, from a 187 188 specimen originating in Lake Huron downstream of St. Marys Falls near Sault Ste. 189 Marie (Scott and Crossman 1998). The etymology of the name Coregonus clupeaformis 190 reflects the physical appearance of fish belonging to the population from which the 191 specimen was taken; Coregonus derives its etymological meaning from two modern 192 Greek words, "κόρη" (kore; pupil of the eye) and "γωνιά" (gonia; angle), referring to how 193 the pupil tends to project forward towards the snout (Holm et al. 2021; Scott and 194 Crossman 1998). The specific epithet *clupeaformis* is derived from "clupea" (herring) 195 and "formis" (shaped), referencing its herring-like form.

196 Lake Whitefish is silvery overall in colour with a greenish-brown dorsal surface (back) 197 and whitish underside (Scott and Crossman 1998). It has an elongate and somewhat 198 laterally compressed body with large, cycloid (rounded and overlapping) scales covered 199 by a thick layer of mucus. Its head is short with small eyes and an inferior mouth (i.e., 200 the snout slightly overhangs and projects forward beyond the lower jaw), an adaptation to bottom-feeding. The single dorsal fin has 11 to 13 soft rays, the anal fin has 10 to 14 201 202 rays, and the caudal fin is deeply forked. Gill rakers (bony projections on the gill arch which aid in retaining food particles) range from 19 to 33 in number and are rarely fewer 203 204 than 22 (Scott and Crossman 1998). Like other Salmonidae, Lake Whitefish possess an 205 adipose fin (a soft, fleshy fin located behind the dorsal fin) and pelvic axillary process (a 206 small, triangular appendage at the base of the pelvic fin). Reproductive males produce 207 nuptial tubercles (raised bumps) on their flanks along the lateral line, which are less

pronounced on females. Older individuals of both sexes may develop a discrete humpbehind the head (Scott and Crossman 1998).

210 The presence of two distinguishable morphotypes of Lake Whitefish in Opeongo Lake -211 referred to herein as the large- and small-bodied "forms" or "populations" - was first 212 described by Kennedy (1943). The two forms displayed obvious differences in size and 213 age at maturation (i.e., exhibited unique growth curves), and (when considered 214 together) showed a bimodal length distribution of reproductively mature fish. Fewer 215 reproductively mature individuals were found between 130 and 190 millimeters (mm) 216 standard length (SL) compared to those less than 130 mm (attributed to the small-217 bodied form) and greater than 190 mm (attributed to the large-bodied form) (Kennedy 218 1943). Based on current information, attributing a particular specimen of Lake Whitefish 219 from Opeongo Lake to either the large- or small-bodied form typically relies on 220 knowledge of (i) age, (ii) reproductive status, and/or (iii) length, as further described 221 below.

- Age: Lake Whitefish (like other fishes) are reliably aged through inspection of otoliths (ear bone inside the heads of bony fish) which requires dissection. Annuli on scales ("year marks" imprinted in response to seasonal growth patterns) were historically used for aging (e.g., Kennedy 1943) and are suitable for aging sub-adults but not reproductively mature Lake Whitefish (M. Ridgway pers. comm. 2023).
- Reproductive Status: Maturity is easily confirmed in spawning fish which are actively releasing milt or roe. Individuals which are not actively spawning typically require dissection to confirm reproductive status (i.e., to inspect gonad development) since secondary reproductive characters (e.g., nuptial tubercles) are only weakly expressed in Lake Whitefish (M. Ridgway pers. comm. 2023).
- Length: Typically expressed as fork length (FL), which is measured from the tip of the snout to the fork of the tail. Historically (e.g., Kennedy 1943) SL was often used, which is measured from the tip of the snout to the end of the last vertebrae and does not include the caudal fin.

237 There is some overlap in characteristics for juveniles/young adults of the large-bodied 238 form and most individuals of the small-bodied form, hence the need to consider multiple 239 traits. Where all three traits (age, reproductive status, length) are known, a particular 240 fish should be assignable to form without hesitation. Individuals displaying more 241 distinctive or extreme characteristics may be assigned to form based on less 242 information, as suggested by unpublished Ministry of Natural Resources and Forestry 243 (MNRF) data from the 1980s and 2010s (referenced in Colm and Drake 2022). For 244 example, a reproductively mature, two-year-old fish must represent the small-bodied 245 form as the large-bodied form is not known to mature until at least age three. A 246 reproductively mature, less than or equal to 170 mm FL fish also represents the small-247 bodied form given the bimodal size distribution, wherein a gap in mature individuals has 248 been found between 180 and 190 mm FL. In these examples, knowledge of 249 reproductive status is compared with either age or length to assign form (i.e., two 250 separate traits are known).

Notwithstanding the above, there is disagreement amongst the historical and recent
datasets regarding the precise numerical limits of maximum age, reproductive age, and
length between forms (DFO 2022). Additional sampling is planned to clarify those
characteristics (and the numerical limits between them) which will facilitate
differentiation of the Lake Whitefish species pair in Opeongo Lake (M. Ridgway pers.
comm. 2023).

257 Lake Whitefish shares Opeongo Lake with two other species of coregonines, including 258 Round Whitefish (Prosopium cylindraceum) and Cisco (C. artedi). Round Whitefish has 259 a single flap of skin between the nostrils (i.e., nostril flap) and a notch in the rear corner of the evelid, whereas Lake Whitefish has two nostril-flaps and no evelid notch. Cisco 260 261 has a terminal snout which does not overhang the mouth and typically possesses more 262 gill rakers (i.e., usually more than 32) than Lake Whitefish (Scott and Crossman 1998; 263 Holm et al. 2021). Lake Whitefish larvae have historically been visually distinguished 264 from Cisco based on the presence and position of melanophores (specialized cells filled 265 with the dark pigment melanin) spanning the dorsal surface (Cucin and Faber 1985). A 266 more recent study combining visual and genetic methods suggests that visual 267 identification using morphometric characters alone is unreliable for distinguishing larval 268 Lake Whitefish and Cisco and will generate misidentifications (George et al. 2018). A 269 combination of visual and genetic methods is often preferred for identifying larval coregonines depending on study purpose and scope (Overdyk et al. 2016). 270

Photographs of Lake Whitefish from Opeongo Lake are provided below in Figure 1.



Lake Whitefish (unknown form) from Opeongo Lake preserved at the ROM (182 mm SL). Photo credit: M. Burridge.



Lake Whitefish (unknown form) from Opeongo Lake preserved at the ROM (200 mm SL). Photo credit: M. Burridge.

DRAFT Recovery Strategy for the Lake Whitefish (Opeongo Lake large- and small-bodied populations) in Ontario



Lake Whitefish (unknown form) from Opeongo Lake, fish length not provided. Photo credit: C. Dewar.



Lake Whitefish (large-bodied form) from Opeongo Lake, fish length not provided. Photo credit: D. Smith.

273 Figure 1. Photographs of Lake Whitefish from Opeongo Lake in Ontario.

274 Species biology

275 Lake Whitefish populations across North America (and coregonines in general) exhibit 276 remarkable variation of physical characters and uniqueness in life history (e.g., diet). 277 which has occasionally led to unresolved taxonomic issues (Mee et al. 2015). Such 278 morphological differentiation includes populations from hydrologically disconnected 279 waterbodies (allopatric) and extends to intra-lake (sympatric) settings where 280 distinguishable and reproductively isolated forms co-occur (Bernard 2006). Such intralake populations have been referred to as "sympatric pairs" or more commonly "species 281 282 pairs" (Rogers 2008). A minimum of 19 lakes across Canada are currently known to 283 contain Lake Whitefish species pairs, including Opeongo Lake and nearby Big Trout Lake (Mee et al. 2015; Ridgway et al. 2017). The mechanism(s) driving sympatry of 284 these species pairs has been attributed to (1) post-glacial colonization of a waterbody 285 286 by Lake Whitefish from different source populations, and (2) local (in-situ) adaptions 287 derived from evolutionary processes including adaptive radiation and/or genetic drift 288 (Bernard 2006; Bernatchez et al. 2010; Mee et al. 2015; Ridgway pers. comm. 2023).

289 Kennedy (1943) performed the first morphometric analysis of the two forms of Lake 290 Whitefish in Opeongo Lake which revealed several key differences, as summarized in 291 Table 1 below. Until recently, evidence for reproductive isolation between the two forms 292 was indirect (Mee et al. 2015) and inferred based on the physical differences outlined in 293 Table 1. More recent (unpublished) genetic work has confirmed that the two forms have 294 speciated in-situ (i.e., within Opeongo Lake) and shows evidence of limited 295 interbreeding in the past (C. Wilson pers. comm. 2023). Therefore, occupation of Opeongo Lake by Lake Whitefish does not reflect a "double invasion" of different 296 297 lineages, as is the case for nearby Big Trout Lake (M. Ridgway pers. comm. 2023). 298 Within-population genetic diversity of the large-bodied form of Lake Whitefish in 299 Opeongo Lake appears to be low but shows high differentiation from populations in

- Lake Ontario (Bay of Quinte and Chaumont Bay) and Lake Simcoe (Bernard et al.
- 301 2009).
- 302 Table 1. Morphological and biological differences between the large- and small-bodied
- 303 forms of Lake Whitefish in Opeongo Lake as reported by Kennedy (1943).

Morphological Attribute	Large-bodied Form	Small-bodied Form
Mean standard length (SL; mm)	251	126
Mean number of gill rakers (± SD)	27.7 (± 1.1)	25.4 (± 0.14)
Mean number of lateral line scales	83.3	77.3
Age of sexual maturity (years)	4 to 7 (as early as 3)	2
Maximum age (years)	14	5

304 Despite Kennedy's study published 80 years ago, there are remaining uncertainties 305 related to age and growth patterns of the two forms, which complicate their 306 differentiation. There is limited comparative data for the two forms as many historical 307 and more recent sampling efforts in Opeongo Lake did not assign the appropriate form 308 to captured Lake Whitefish (M. Ridgway pers. comm. 2023), though in some cases age 309 structures (i.e., otoliths) are still available for modern assessment (A. Challice pers. comm. 2023). Other morphological differences detected historically by Kennedy (1943) 310 311 such as eye diameter, head length and caudal peduncle length were not statistically 312 significant and have not yet been subject to modern study (M. Ridgway pers. comm. 313 2023).

314 The morphometric and age data reported by Kennedy can be compared with 315 unpublished MNRF datasets from the 1980s and 2010s (i.e., 2010, 2018, and 2019). 316 The unpublished MNRF data revealed a maximum age of 34 years (1980s) and 24 317 years (2010s) for large-bodied individuals; small-bodied individuals showed maximum 318 ages of 26 years (1980s) and eight years (2010s). The reported maximum ages 319 between the three datasets (i.e., Kennedy 1943, MNRF 1980s, MNRF 2010s) range 320 between 14 and 34 (20 year difference) for the large-bodied form and between 5 and 26 321 (21 year difference) for the small-bodied form. The unpublished MNRF datasets also 322 differ in mean FL, which were reported as 332.4 mm (1980s) and 301 mm (2010s) for 323 large-bodied individuals, and 226.7 mm (1980s) and 145 mm (2010s) for small-bodied 324 individuals (Kennedy reported SL rather than FL). Overall, Kennedy (1943) reported the 325 lowest values for age and length, while the 1980's MNRF data contains the greatest 326 values. The 2010's MNRF dataset (Table 2) represents the most recent and reliable 327 source of information used to distinguish the two forms, though further sampling is 328 ongoing (M. Ridgway pers. comm. 2023).

- 329 Table 2. Morphological and biological differences between the large- and small-bodied
- 330 forms of Lake Whitefish in Opeongo Lake based on unpublished MNRF data from the
- 331 2010s (as reported in Colm and Drake 2022).

Morphological Attribute	Large-bodied Form	Small-bodied Form
Mean fork length of mature individuals (FL; mm)	301	145
Maximum fork length of mature individuals (FL; mm)	519	176
Maximum age (years)	24	8

332 While Kennedy (1943) likely underestimated the ages of older/reproductive individuals

by using scales (as compared to otoliths recorded by MNRF; M. Ridgway pers. comm.

2023), the discrepancies in maximum reported ages within the unpublished MNRF

datasets are not understood and were subject to recent scientific debate (DFO 2022).

336 Gillnetting surveys are planned for 2024 to further clarify the morphological and

337 physiological boundaries between the two forms and determine whether additional

338 characters are useful in assigning an individual to form, such as gill raker density (i.e.,

number of gill rakers per length of gill arch; M. Ridgway pers. comm. 2023).

- 340 Lake Whitefish are benthivorous (i.e., feed on benthic or bottom-dwelling prey) and
- 341 associated with cold, oligotrophic lakes. Given the variability in Lake Whitefish life
- history strategies (e.g., life cycle, diet) across its range in response to localized
- biophysical conditions (e.g., food availability, competition intensity, lake morphometrics),
- the following biological description centres primarily on what is currently known about
 Lake Whitefish in Opeongo Lake. Information from other populations (i.e., in Ontario or
- 346 elsewhere) is drawn upon primarily to minimize knowledge gaps. Apart from the above-247 noted physical differences and age at maturation, limited information eviate upon which
- noted physical differences and age at maturation, limited information exists upon which
 to differentiate key life history attributes between the large- and small-bodied forms. As
- such, the description that follows in Table 2 and the proceeding text largely treats both
- 350 populations concurrently.
- Table 3. Life stages of Lake Whitefish (adapted and simplified from Colm and Drake 2022).

Life Stage	Function	General Timeframe	Habitat Feature(s)
Adult spawning to hatch	Spawning	Late October to November	Nearshore areas with rocky shoals
	Egg development	Late October to April	Nearshore areas with rocky shoals

DRAFT Recovery Strategy for the Lake Whitefish (Opeongo Lake large- and small-bodied populations) in Ontario

Life Stage	Function	General Timeframe	Habitat Feature(s)
	Hatch	Late April through May (commencing the first few days following ice out)	Nearshore areas with rocky shoals
Larval (up to approximately 6 weeks after hatch)	Nursery; feeding	May to June	Nearshore areas with rocky shoals
Age 0 (approximately 50 mm, or at the onset of diet shift)	Feeding	All year	Unknown
Juvenile/Sub-adult (age 1 to onset of maturity; age three to five for large- bodied form and age two for small-bodied form)	Feeding	All year	Cold, deep water (hypolimnion) with access to pelagic and benthic invertebrates
Adult	Feeding	All year	Cold, deep water (hypolimnion) with access to pelagic and benthic invertebrates

353

354 Lake Whitefish occupies a narrow thermal envelope and is intolerant of warmer water. The optimal thermal niche for Lake Whitefish has been reported to be between 10 and 355 356 14 °C (Christie and Regier 1988). General avoidance of temperatures greater than 10 357 °C during thermal stratification has been documented in northwestern Ontario 358 (Rodrigues et al. 2022), although Lake Whitefish in Opeongo Lake were found to have a 359 high probability of detection up to 13.6 °C (Challice et al. 2019). Cucin and Faber (1985) 360 failed to capture larval Lake Whitefish in Opeongo Lake where surface waters exceeded 361 12 °C. Water temperature drives both habitat selection and diel vertical movements 362 (Gorsky et al. 2012).

Lake Whitefish spawn in Opeongo Lake from late October to late November when water temperatures decline to 4 to 7 °C (Ihssen et al. 1981), with activity peaking between November 8 and 15 (Cucin and Faber 1985). The onset of initial and peak spawning may average later in recent years given climate change, but more recent data are lacking. Low water temperatures and extensive ice cover are considered a requirement for proper Lake Whitefish egg development (Colm and Drake 2022). Lab reared Lake Whitefish eggs have been shown to hatch successfully when developing in water temperatures ranging from 0.5 to 10 °C, with hatching unsuccessful at both higher andlower temperatures (Price 1940).

372 Eggs are randomly broadcast over shoals (i.e., shallow rocky areas) and rock ledges 373 primarily consisting of cobble-sized rock with interstitial spaces (i.e., voids or crevices 374 between the rocks), which protect the incubating eggs from displacement and/or 375 predation (Ihssen et al. 1981; Cucin and Faber 1985; Scott and Crossman 1998). The 376 mean diameter of Lake Whitefish eggs collected in Lake Michigan (near Elk Rapids) 377 and Lake Ontario (Chaumont Bay) was 3.21 mm (SD=0.20, n=99), and can be reliably 378 differentiated from Cisco (which has smaller eggs) based on the species-separating size 379 threshold of 2.88 mm (Paufve et al. 2020). Egg hatching occurs in late April to May 380 (Cucin and Faber 1985).

381 Larval Lake Whitefish in Opeongo Lake have been captured via tow netting within three to five days of ice-break (Cucin and Faber 1985). A study from Chaumont Bay (eastern 382 383 Lake Ontario) from 2004 to 2006 found that larval Lake Whitefish fed overwhelmingly 384 (81.4%) on copepods (mainly cyclopoids) – small crustaceans within the class 385 Copepoda – and to a lesser extent water fleas within the superorder Cladocera (mainly 386 daphnids) and chironomids (Johnson et al. 2009). Nearshore seining surveys indicated 387 that larvae descended from the water column to the lake bottom at night (Johnson et al. 388 2009).

389 Analysis of the stomach contents of 280 Lake Whitefish in Opeongo Lake during the 390 summer of 1963 (i.e., between mid-May and late-August) revealed a seasonally variable 391 diet reliant upon benthic crustaceans, insect larvae and mollusks (Sandercock 1964). In 392 the latter half of May. Lake Whitefish fed almost exclusively on mayfly (Ephemeroptera) 393 nymphs, comprising 95.3 percent of stomach contents by volume. By June and July, a 394 broader array of mostly bottom-dwelling organisms was consumed including 395 crustaceans such as Cladocera (e.g., Sida crystallina, Ophryoxus gracilis, Eurycercus 396 lamellatus, Latona setifera), Copepoda (Cyclops sp.) and seed shrimp (Ostracoda), 397 along with non-biting midges (Chironomidae), freshwater molluscs (e.g., Amnicola 398 limosa, Pisidium sp.), and water mites. By August, Cladocera (particularly S. 399 crystallina), copepods, dipterans (particularly Chironomidae), water mites and 400 freshwater molluscs (particularly *Pisidium* sp.) were taken in greatest abundance. 401 Yellow Perch (*Perca flavescens*) comprised 47.4 percent of the diet by volume in early 402 August but was not otherwise consumed during the study period. Large- and small-403 bodied forms were not differentiated during this study but (based on published SLs 404 ranging between 160 to 450 mm) most were probably large-bodied (Colm and Drake 405 2022). Lake Whitefish in Opeongo Lake are also preyed upon by predatory fish 406 including Burbot (Lota lota; Hackney 1973; Kennedy 1943) and Lake Trout (Salvelinus 407 namaycush; Kennedy 1943; Martin and Fry 1973).

408 **1.3 Distribution, abundance and population trends**

409 The landscapes of Algonquin Provincial Park (PP) were released from glacial ice (and 410 thus available for colonization by fish) between approximately 13,800 to 13,000 years 411 ago, following sufficient northward retreat of the Laurentide ice sheet (Ridgway et al. 412 2017). Lake Whitefish is speculated to have entered watersheds emanating from the 413 Algonguin highlands (i.e., in the area to become Opeongo Lake) soon after glacial 414 retreat, as the distribution of Lake Whitefish spans many lakes in Algonquin PP (74 in 415 total) which vary in elevation and watershed position (Ridgway et al. 2017). Additional 416 colonization events by Lake Whitefish may have occurred in northern Algonquin PP 417 between 13,000 to 12,000 years ago when proglacial Lake Algonquin discharged 418 eastward through a series of successively lower outlets, but these watersheds are more 419 northward and topographically below Opeongo Lake (and thus were not hydrologically 420 connected to the Algonquin highlands). Previous genetic study suggested that all Lake 421 Whitefish populations in Algonquin PP (and Ontario more broadly) originated from the 422 Mississippian refuge (Bernatchez and Dodson 1991); however, more recent 423 (unpublished) genetic evidence suggests that Lake Whitefish are represented by 424 multiple lineages in the park which emanated from separate glacial refuges (M. Ridgway

425 pers. comm. 2023).

426 The Opeongo Lake large- and small-bodied forms of Lake Whitefish are found only in

427 Opeongo Lake, Algonquin PP. The two co-occurring forms are referred to as

428 "populations" by COSEWIC (2018) and COSSARO (2020), and also represent separate

429 "Designatable Units" (DUs) as defined by Fisheries and Oceans Canada (DFO) (Colm

430 and Drake 2022). Opeongo Lake (known colloquially as "Lake Opeongo") is a

431 coldwater, oligotrophic lake consisting of four discrete basins (South Arm, North Arm,

East Arm and Annie Bay) separated by shallow narrows (Martin and Fry 1973).
Opeongo is believed to derive from the Algonkian phrase "Ope au wingauk" or "san

433 Opeongo is believed to derive from the Algonkian phrase "Ope au wingauk" or "sandy at 434 the narrows", likely reflecting the conditions separating the North and East Arms (Shaw

435 1998). Opeongo Lake extends approximately 14 kilometres (km) north to south and 12

436 km east to west, with a surface area of 5,154.2 hectares (ha), a maximum depth of 49.4

437 metres (m) and an average depth of 13.7 m (MNRF 2023b). Approximately 23.3 percent

438 of Opeongo Lake exceeds 20 m in depth while 48.3 percent is less than 10 m in depth

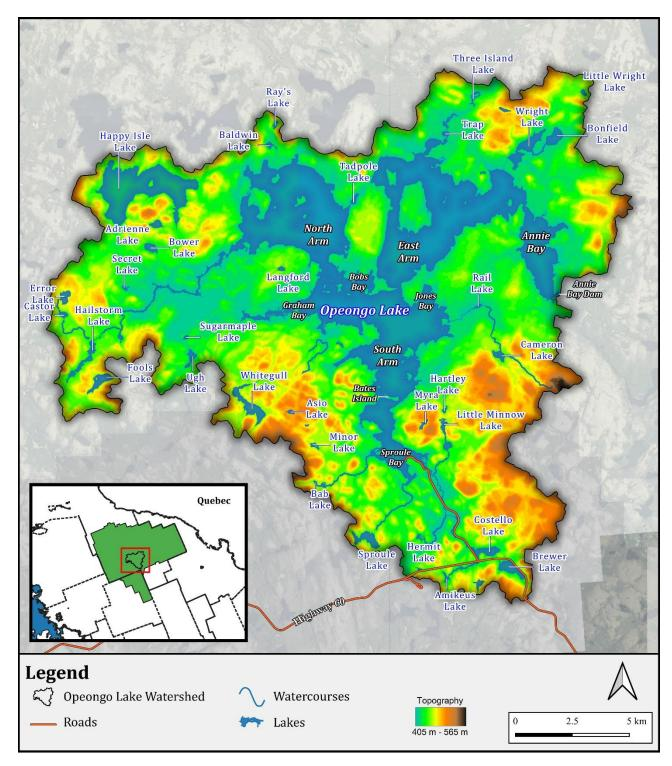
439 (including the entirety of Sproule Bay) (Challice et al. 2019). Water levels in Opeongo

440 Lake are controlled by a fixed-crest weir dam ("Opeongo Lake Dam") at the Annie Bay

441 outlet to the Opeongo River (Colm and Drake 2022; OPG and MNR 2018).

442 The spatial configuration and topographic relief of the Opeongo Lake watershed is 443 illustrated below in Figure 2, highlighting the extent and character of surrounding lands 444 which convey water to the lake. Historical and current records of Lake Whitefish (not 445 differentiated by form) in Opeongo Lake are shown below in Figure 3. Records for 446 several years between 1936 and 1971 represent specimens deposited at the ROM (M. 447 Burridge pers. comm. 2023) while the remaining data were provided by MNRF (T. 448 Middel pers. comm. 2023). Records representing various years between 1981 and 1995 449 are also available but lack spatial attribution and are thus omitted from Figure 3.

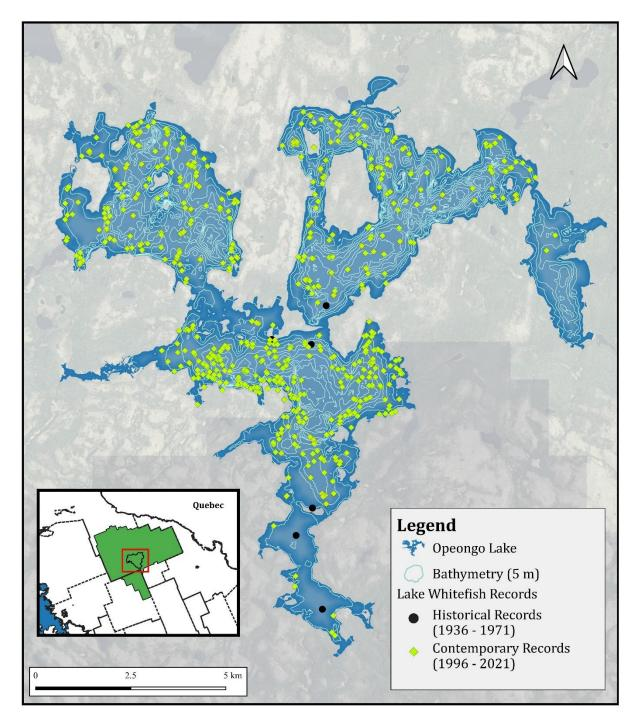
DRAFT Recovery Strategy for the Lake Whitefish (Opeongo Lake large- and small-bodied populations) in Ontario



451 Figure 2. Physiography of the Opeongo Lake watershed.

450

DRAFT Recovery Strategy for the Lake Whitefish (Opeongo Lake large- and small-bodied populations) in Ontario



452

Figure 3. Historical and current records of Lake Whitefish (large- and small-bodied populations) in Opeongo Lake.

Lake Whitefish has historically been captured throughout Opeongo Lake in each of the four arms, though the occurrence map in Figure 3 reveals patterns reflecting summer concentration in the North, East, and South (i.e., north of Bates Island) arms. Limited records from shallower bays (e.g., Annie Bay, Sproule Bay) likely reflect unsuitable oxythermal habitat. Shallower areas (i.e., less than 10 m) and connected creeks (e.g.,

- 460 Hailstorm Creek) may be occupied by Lake Whitefish outside of thermal stratification
- 461 (M. Ridgway pers. comm. 2023). The distribution of habitats occupied by Lake Whitefish
- 462 in Opeongo Lake during winter (i.e., when the lake is well-mixed) is unknown (M.
- 463 Ridgway pers. comm. 2023).

464 Based on (unpublished) MNRF datasets from 2010 and 2019, Colm and Drake (2022) 465 report two separate lake-wide abundance estimates for the large-bodied form of Lake 466 Whitefish in Opeongo Lake of 11,378 (95% CI, 6,509 to 18,712) and 22,792 (95% CI, 467 10,437 to 54,415), respectively. For both the 2010 and 2019 datasets, sampling made 468 use of large-mesh gillnets in which most individuals captured were mature and greater 469 than 190 mm FL (thus representing the large-bodied form). Surveys targeting the small-470 bodied form in 2018 using small-mesh gillnets captured 23 small-bodied individuals (i.e., 471 mature and < 180 mm FL) and 50 large-bodied individuals (Colm and Drake 2022). The 472 small-bodied form evades capture by large-mesh gillnets and thus has not been well-473 sampled historically (M. Ridgway pers. comm. 2023).

- 474 Recent modeling suggests that the supply of available habitat in Opeongo Lake
- 475 exceeds that required by the estimated minimum viable population (MVP), and that
- 476 current population estimates exceed the MVP (Fung et al. 2022). Notwithstanding this,
- 477 current population size, structure, and trends of Lake Whitefish in Opeongo Lake (both
- 478 forms) are not known with certainty.

479 **1.4 Habitat needs**

The habitat needs of Lake Whitefish in Opeongo Lake are differentiated below based onlife-stage as described in Table 3.

482 **Spawning habitat**

483 Areas selected for spawning by Lake Whitefish in Opeongo Lake are predominantly 484 concentrated along exposed shorelines and points, including islands (Cucin and Faber 485 1985). Spawning habitat is typified by substrates consisting of gravel, rocky shoals or 486 granite boulders and broken rocks (Cucin and Faber 1985). Spawning is assumed to 487 occur in nearshore areas up to 50 m offshore and at depths of less than 8 m (Colm and 488 Drake 2022), though this is based on published reports of spawning in lakes across 489 Canada (per Scott and Crossman 1998). Historical descriptions of known Lake 490 Whitefish spawning areas in Opeongo Lake indicate that they are found within 10 to 50 491 m from shore and at depths ranging between 3 to 5 m (Cucin and Faber 1985). 492 Nearshore sampling efforts in Opeongo Lake have shown that Lake Whitefish use 493 spawning grounds where surface water temperatures reach 4 to 7 °C during peak 494 spawning activity (Ihssen et al. 1981).

495 Lake Whitefish spawning areas are assumed to overlap with those of Lake Trout,

though few have been confirmed to date and Lake Whitefish may be less particular than
Lake Trout (M. Ridgway pers. comm. 2023). Twenty-two Lake Trout spawning shoals
are known in the North, South and East arms (T. Middel pers. comm. 2023). Suspected
Lake Whitefish spawning areas occur most frequently in the East Arm, and areas are
also known from the South Arm (Martin and Fry 1973).

501 Whitaker and Wood (2020) describe spawning habitat in Maine as consisting of areas 502 with deeply lain coarse substrates of multiple size classes, which create interstitial 503 spaces (crevices) for egg cover. Currents passing through the interstitial spaces wash 504 them free of fine sediments; thus, aspects of shoreline morphometry such as fetch 505 (maximum length of open water traveled by wind), aspect (orientation to the direction of 506 prevailing winds and storms) and exposure (presence or absence of sheltering features 507 such as islands) affect spawning habitat quality. Less optimal Lake Whitefish spawning 508 habitat was found where the depth of substrate was shallower; however, these areas 509 still contained diverse substrate particle sizes to provide egg cover (Whitaker and Wood 510 2020). A requirement for optimal Lake Whitefish spawning habitat is the presence of 511 either strong currents or wave action to reduce sediment deposition on eggs (Whitaker 512 and Wood 2020). Cucin and Faber (1985) identify the importance of rocky crevices for 513 protecting eggs throughout the duration of development.

Key characteristics of suitable and/or optimal spawning habitat for Lake Whitefish in
Opeongo Lake are unknown (M. Ridgway pers. comm. 2023; T. Middel pers. comm.
2023). Variables such as substrate type, substrate size and structure, water depths,

517 distance from shore, and degree of wave energy likely influence spawning habitat

518 quality in Opeongo Lake.

519 Larval habitat

520 Lake Whitefish eggs develop over winter during a four-to-six-month period in Opeongo 521 Lake. Once hatched, larvae begin swimming immediately and move upward in the water 522 column above spawning areas (Cucin and Faber 1985). Larvae appear to remain 523 around their spawning grounds for approximately six weeks before dispersing to deeper 524 waters (Ihssen et al. 1981). Triggers for dispersal may include prey availability, surface 525 currents, avoidance of predators or innate behavioural factors (Cucin and Faber 1985). 526 It has been speculated that larvae transition away from surface waters towards the 527 colder lake bottom in Opeongo Lake in June (Cucin and Faber 1985).

528 Age 0 (approximately 50 mm) habitat

529 The habitat needs of age 0 (approximately 50 mm) Lake Whitefish in Opeongo Lake are

- 530 largely unknown. It is possible that their tendency to specialize in a single type of prev
- 531 (Pothoven et al. 2014; Pothoven and Olds 2020) may influence habitat selection.

532 Juvenile habitat

533 The habitat needs of juvenile and sub-adult (i.e., age 1 to onset of maturity) Lake

534 Whitefish in Opeongo Lake are unknown, although juveniles have been captured

535 alongside adults during sampling, suggesting some degree of overlap in habitat use

536 (Kennedv 1943).

537 Adult habitat

538 Available information suggests that habitat use by adults of both forms in Opeongo Lake 539 generally overlaps throughout the summer months, with occupancy concentrated in

540

deep water (hypolimnion). Kennedy (1943) observed that large- and small-bodied Lake 541 Whitefish occupy similar water depths from early spring (May) through early fall

(September); however, a difference in vertical distribution (depth occupancy) was 542

543 detected throughout August. Sampling efforts in August revealed that large-bodied

544 individuals typically congregated in warmer (15 °C), shallower (9.1 m, 30 ft) water,

545 whereas small-bodied fish were found in cooler (9 °C), deeper (15.2 m, 50 ft) areas,

546 though the results may have been influenced by two locations with exceptionally high

547 catches (Kennedy 1943). Notwithstanding this, small-mesh gillnet surveys by MNRF in

548 mid-August 2018 captured both forms in the same nets (Colm and Drake 2022),

549 suggesting that each may be benthic (M. Ridgway pers. comm. 2023). Further study is

- 550 needed to ascertain the extent and seasonality of niche overlap versus habitat
- 551 partitioning amongst the two forms.

552 The summer oxythermal envelope (i.e., portion of the waterbody remaining rich in

553 oxygen and of a suitable temperature) used by most (i.e., probability of occupancy >

- 554 50%) Lake Whitefish in Opeongo Lake (forms not differentiated) in 2003, 2009 and
- 555 2010 encompassed a temperature range of 7.6 to 20.0 °C at depths between

556 approximately 6 to 32 m (Challice et al. 2019). Greater Lake Whitefish occupancy (i.e., 557 probability of occupancy > 75%) was found in temperatures ranging from 7.7 to 13.6 °C 558 at depths between approximately 10 and 29 m (Challice et al. 2019). Based on these 559 findings and the results of acoustic substrate mapping of the lake bottom, Challice et al. 560 (2019) found that Lake Whitefish in Opeongo Lake predominantly occupy areas where 561 the thermocline meets the substrate during thermal stratification. Lake Whitefish in 562 Opeongo Lake did not make significant vertical movements between water depths 563 throughout the day but appeared to be more active during morning hours than 564 afternoons, which may reflect foraging behaviours which optimize capture of 565 zooplankton prey (Challice et al. 2019).

566 Passive acoustic telemetry of Lake Whitefish in northwestern Ontario (Lake 658 from

567 the Experimental Lakes Area) found that individuals were mainly found in a narrow 568 temperature band of 5.3 to 7.9 °C during stratification, and that fish avoided

569 temperatures greater than 10 °C even where they became exposed to hypoxic

570 conditions in the hypolimnion (DO < 2 mg/L; Rodrigues et al. 2022). The authors

571 speculated that Lake Whitefish may be making brief foraging forays into the hypoxic

572 hypolimnion to capture hypoxia-tolerant benthic prey including non-biting midges

573 (Chironomidae) and phantom midges (Chaeoborus spp.).

574 **1.5 Limiting factors**

575 It is generally believed that there are no confirmed limiting factors which pose a 576 meaningful risk to the maintenance of self-sustaining populations of Lake Whitefish 577 (both forms) in Opeongo Lake at this time (M. Ridgway pers. comm. 2023; N. Mandrak 578 pers. comm. 2023; T. Middel pers. comm. 2023). Suitable spawning habitat appears to 579 be widespread throughout the East Arm and North Arm (and portions of the South Arm). 580 though this requires verification. Similarly, there is no evidence of a dissolved oxygen 581 (DO) limitation in Opeongo Lake (generally considered to be < 7 mg/L in the 582 hypolimnion of lakes on the Precambrian Shield; MOE et al. 2010). Challice et al. (2019) 583 found DO to be greater than 7 mg/L at all depths measured, while unpublished MNRF 584 data (reported in Colm and Drake 2022) revealed DO levels generally above 8.5 mg/L 585 at locations where Lake Whitefish (large-bodied form) were captured in 2010 and 2019.

586 The presence of nonindigenous predatory fish in Opeongo Lake including Cisco and 587 Smallmouth Bass (*Micropterus dolomieu*) would constitute a limiting factor if evidence 588 suggested they were adversely affecting the survival, growth, or recruitment of Lake 589 Whitefish. Cisco was purposefully introduced to Opeongo Lake in 1940, then introduced 590 again in 1948 using stock from Mary Lake in Huntsville (Cucin and Faber 1985). By the 591 early 1950s, Cisco were documented in the stomachs of Lake Trout, confirming 592 establishment (Martin and Fry 1973). Introducing Cisco to any waterbody containing a 593 small-bodied form of Lake Whitefish (which occupies a similar trophic niche) is predicted 594 to produce negative effects to Lake Whitefish due to competitive exclusion driven by an 595 overlap in required resources (Pigeon et al. 1997; Trudel et al. 2001). It is further 596 hypothesized that zooplankton biomass may not be sufficient to support both fishes 597 (Trudel et al. 2001). Establishment of Cisco in Opeongo Lake preceded the intensive

study of Lake Whitefish diet by Sandercock (1964) by at least ten years, so any effect of
introducing Cisco on the historical diet of Lake Whitefish (if any) cannot be known. Both
forms of Lake Whitefish have persisted since the establishment of Cisco approximately
70 years ago, suggesting these coregonines are using different prey items (and that a
cisco-related limitation is unlikely).

603 Smallmouth Bass was introduced to several lakes in Algonguin PP (including Opeongo 604 Lake in 1928) through park stocking programs beginning in 1899 and spanning well into 605 the 20th century (Martin and Fry 1973; Mitchell et al. 2017). Although Smallmouth Bass 606 introductions increase recreational angling opportunities, they may result in a loss of 607 species diversity, particularly of smaller-bodied native fish (Findlay et al. 2000). Similar 608 to Cisco, there is a lack of baseline information to confidently assess the impacts (if any) 609 of introducing Smallmouth Bass on Lake Whitefish, and an equal lack of evidence 610 implying that said introduction has resulted in a biological limitation for either form. A 611 historical analysis of Smallmouth Bass stomach contents did not reveal any Lake

612 Whitefish eggs (Martin and Fry 1973).

613 Possible limiting factors for Lake Whitefish in Opeongo Lake as reported by Colm and

614 Drake (2022; see also references therein) and synthesized herein are offered below,

615 which are primarily based on inferences from empirical studies of Lake Whitefish in

616 other areas. Upon further study, it may be determined that certain factors noted below 617 are indeed limiting, but only under restricted conditions (e.g., when compounded by 618 other factors)

- 618 other factors).
- Poor recruitment due to egg predation by predatory fish could affect
 population viability for one or both forms (at least when other stressors are
 prevalent). The intensity of species-specific predation on Lake Whitefish eggs in
 Opeongo Lake is unknown.
- Competition with Cisco (for pelagic prey) and Round Whitefish (for benthic
 prey) may limit Lake Whitefish abundance; however, current evidence suggests
 that both Lake Whitefish forms are benthic (M. Ridgway pers. comm. 2023) and
 (if so) each would have co-occurred with Round Whitefish for centuries (or
 perhaps much longer).
- Effects caused by genetic structure (e.g., drift, inbreeding depression, founder effects) could increase population vulnerability. Although this has been observed of Lake Whitefish populations in other isolated waterbodies throughout Algonquin PP and elsewhere, it is speculative for populations in Opeongo Lake.

632 **1.6 Threats to survival and recovery**

Opeongo Lake is situated within a protected area (Algonquin PP) managed for the purposes of maintaining natural and cultural landscapes and supporting low-intensity recreational opportunities (Ontario Parks 1998). Maintenance of ecological integrity is also the first priority for all planning and management of Ontario's provincial parks per the Provincial Parks and Conservation Reserves Act (2006). As a result, Lake Whitefish in Opeongo Lake are not considered vulnerable to habitat deterioration resulting from

- 639 threats that emerge from human settlement and/or natural resource exploitation, such
- 640 as riparian vegetation clearing (Martin and Fry 1973; T. Middel pers. comm. 2023). In
- 641 particular, there is a minimum 120 m zone surrounding Opeongo Lake as described in
- 642 the 2013 amendment to the Algonquin Park Management Plan, in which forest
- 643 harvesting and intensive recreational activities are prohibited (Ontario Parks 2013, P.
- 644 Gelok pers. comm. 2023).
- 645 The primary threats to the survival and recovery of Lake Whitefish in Opeongo Lake 646 (listed in order of severity) include:
- 647 accidental introduction of invasive aquatic invertebrates, particularly Spiny Water
 648 Flea (*Bythotrephes longimanus*) which is not currently present in Opeongo Lake
- accidental or purposeful introduction of nonindigenous/predatory fish, particularly
 Rainbow Smelt (*Osmerus mordax*) and Northern Pike (*Esox lucius*) which are not
 currently found in Opeongo Lake
- human-induced climate change, which may reduce habitat quantity, increase egg mortality, reduce prey availability, and increase the incidence of harmful algal blooms
- incidental angler by-catch, the likelihood and intensity of which is low

656 Introduction of invasive aquatic invertebrates

657 Invasive zooplankton

658 Spiny Water Flea is an invasive species of zooplankton that has spread rapidly 659 throughout the Great Lakes basin, leading to significant reductions of pelagic 660 zooplankton diversity in large and small waterbodies alike. Following introduction into 661 Lake Ontario via contaminated ship ballast. Spiny Water Flea has invaded 662 approximately 150 lakes from southcentral to northwestern Ontario (Yan et al. 2011). 663 The discovery of exoskeletal remains in lake sediment cores found in Three Mile Lake 664 (Township of Muskoka Lakes) suggests that Spiny Water Flea was present in Ontario 665 prior to 1650, predating the earliest recorded observations of the species in North 666 America by nearly three centuries (DeWeese et al. 2021). Angling is likely the primary 667 vector of Spiny Water Flea invasion, wherein individuals and propagules are transported 668 to new water bodies via fishing gear (e.g. fishing lines), boats, trailers and live wells 669 (Yan et al. 2011; MAISRC 2023). To combat the threat of aquatic invasive species, an 670 amendment was made in 2022 to the Ontario Invasive Species Act (2015) to regulate 671 the overland movement of watercraft (and watercraft equipment) as carriers of invasive 672 species. The likelihood of natural dispersal to downstream waterbodies via river/stream 673 connections is generally considered low and/or limited to lakes close-by (Gertzen and 674 Leung 2011).

- 675 Spiny Water Flea shows a preference for inhabiting the epilimnion of deep, cold lakes 676 and tends to avoid the hypolimnion (Yan et al. 2001). It can reduce food supply for fish
- by directly impacting crustacean zooplankton diversity and abundance, or cause indirect
- 678 impacts by pushing zooplankton to deeper and colder waters and/or altering
- 2001, 2001, 2011). There is currently no means of

- 680 eradicating an established population of Spiny Water Flea, although a recent study by
- 681 Martin et al. (2023) found that predation of Spiny Water Flea by Cisco in Vilas County, 682 Wisconsin, played a direct role in Spiny Water Flea density declines.

683 A study in Harp Lake (northeast of Huntsville, Ontario) found that the invasion of Spiny 684 Water Flea led to an overall decline in crustacean zooplankton richness and size 685 structure (Yan et al. 2001). In this instance, while Cisco was present in the lake, no 686 evidence was found to suggest that Cisco predation played any role in Spiny Water Flea 687 declines. Instead, Spiny Water Fleas in Harp Lake adapted by seeking refuge from 688 predation, occupying warmer, dark portions of the lake above the hypolimnion (Yan et 689 al. 2001). These findings by Yang et al. (2001) suggest that Spiny Water Flea 690 responses to predation may be variable across waterbodies.

691 The COSEWIC Assessment and Update Status Report on Lake Whitefish in Lake 692 Simcoe (COSEWIC 2005) indicated a lack of evidence linking Spiny Water Flea to 693 reduced growth or survival of hatchery-reared Lake Whitefish (which prey heavily on 694 Spiny Water Flea), but that the effect on juveniles (i.e., less than six months of age) was 695 unknown. Notwithstanding this, Lake Simcoe presents a different context than Opeongo 696 Lake as it does not possess a Lake Whitefish species pair. Reid et al. (2017) detailed 697 the collapse of a Lake Whitefish species pair (i.e., "normal-bodied" and small-bodied) in 698 Como Lake (northwest of Sudbury, Ontario) due to the introduction of Spiny Water Flea 699 around 2011. The species pair was replaced by a single large-bodied form, which is 700 deeper-bodied and possesses significant differences in morphology from the normal-701 and small-bodied forms. It was hypothesized that the introduction of Spiny Water Flea 702 led to drastic changes in trophic niches which previously maintained the species pair, 703 causing Lake Whitefish to shift their diet from smaller previtems (such as native 704 zooplankton) towards the larger and more abundant Spiny Water Flea (Reid et al. 705 2017).

706 Spiny Water Flea is present in many major waterbodies surrounding Algonguin PP 707 (EDDMapS 2023). In 2022, Spiny Water Flea was first detected in the northwestern 708 region of Algonguin PP in three lakes (North Tea Lake, Manitou Lake, Kioshkokwi Lake) 709 forming part of the Upper Amable du Fond River watershed (J. Hoare pers. comm. 710 2023; P. Gelok pers. comm. 2023). It has been suggested that Spiny Water Flea poses 711 the greatest risk to the long-term survival of the Lake Whitefish species pair in Opeongo 712 Lake (A. Drake pers. comm. 2023; J. Colm pers. comm. 2023; N. Mandrak pers. comm. 713 2023; T. Middel pers. comm. 2023).

Fishhook Water Flea (*Cercopagis pengoi*) is another invasive zooplankton which
invaded Lake Ontario in July 1998 (Jacobs and MacIsaac 2007). Unlike Spiny Water
Flea, Fishhook Water Flea has not (yet) expanded into inland waterbodies in southern
or central Ontario but poses similar risks to the composition, richness and abundance of
native zooplankton should this species ever become established in Opeongo Lake.

719 Invasive bivalves

- 720 Zebra Mussels (*Dreissena polymorpha*) were introduced to the Great Lakes in 1988 and
- have rapidly colonized lake and river bottoms, rocks, and aquatic vegetation (DFO

722 2013; Pollux et al. 2010). Although Zebra Mussel generally occupies water depths of 723 around four to seven metres, some populations occupy deeper waters (DFO 2013; 724 Pollux et al. 2010). Quagga Mussel (D. begensis) was introduced to North America 725 through contaminated ballast water and is generally limited to deep water habitats within 726 the southern Laurentian Great Lakes (DFO 2013). Quagga Mussel also occupies a 727 broad range of substrates in rivers and lakes, including cobble, gravel, and fine 728 sediments (Patterson et al. 2005). Dispersal of both Zebra Mussel and Quagga Mussel 729 larvae may occur through various pathways, including contaminated watercrafts or by 730 passive drift (Orlova et al. 2005). In shallower waters, Quagga Mussel has replaced 731 Zebra Mussel in many areas of the Great Lakes basin through competitive exclusion 732 (Wilson et al. 2006). Zebra Mussel and Quagga Mussel are not known from Opeongo 733 Lake (EDDMapS 2023).

734 The introduction of dreissenid mussels (i.e., mussels belonging to the family 735 Dreissenidae) to a waterbody can significantly alter native invertebrate assemblages 736 and nutrient dynamics. Both Quagga Mussel and Zebra Mussel are known to feed 737 extensively on zooplankton and planktonic algae, often leading to significant changes in 738 ecosystem structure and functions across trophic levels (see DFO 2013 and references 739 therein). Similar to Spiny Water Flea, no evidence of direct impacts to the growth or 740 survival of Lake Whitefish in Lake Simcoe was expected following Zebra Mussel 741 colonization (COSEWIC 2005); however, Cunningham and Dunlop (in press) found a 742 significant decline in Lake Whitefish larval density based on historical (1976-1986) and 743 contemporary (2017-2019) data. Dreissenid mussel presence was associated with 744 reduced larval densities, and dreissenid establishment was considered a potential 745 contributing factor to slower growth and reduced survival of Lake Whitefish as a result of 746 changes in zooplankton biomass and composition. It is also possible that decreases in 747 nutrient inputs to Lake Simcoe following the implementation of the Lake Simcoe 748 Phosphorus Reduction Strategy (2010) may have influenced zooplankton biomass in 749 conjunction with the presence of dreissenid mussels. Lake Simcoe does not contain a 750 Lake Whitefish species pair, but given these findings the impacts to Lake Whitefish in 751 Opeongo Lake would likely be significant should dreissenid mussels ever become 752 established.

Low calcium availability and low pH levels in lakes on the Precambrian Shield are
known to limit dreissenid establishment (Hincks and Mackie 1997; N. Mandrak pers.
comm. 2023; T. Middel pers. comm. 2023); therefore, the likelihood of impact to Lake
Whitefish in Opeongo Lake is significantly lower for dreissenids than Spiny Water Flea.

757 Introduction of nonindigenous and predatory fish

758 Rainbow Smelt

759 Unlike Cisco and Smallmouth Bass, Rainbow Smelt is not currently established in

760 Opeongo Lake. Introduction of Rainbow Smelt to Opeongo Lake poses a known risk to

761 Lake Whitefish as introductions elsewhere in Ontario (e.g., Fairy Lake and Mary Lake

- 762 near Huntsville) have been implicated in Lake Whitefish population decline, at least in
- combination with introductions of other nonindigenous game fish (MNR 2009).

Rainbow Smelt larvae may compete with larval Lake Whitefish for resources, while adult
Rainbow Smelt are known to feed on Lake Whitefish larvae (Evans and Loftus 1987). A

- 766 study conducted in Twelve Mile Lake (north of Minden, Ontario) observed larval Lake
- 767 Whitefish in the stomach contents of most (93%) captured Rainbow Smelt, with a daily
- average of 8.4 larvae predated per smelt (Loftus and Hulsmann 2011). The authors
- suggested that Lake Whitefish recruitment failure in Twelve Mile Lake was due to
- 770 Rainbow Smelt predation. Another study conducted in Lake Simcoe supports these
- 771 results, finding that the abundance of Lake Whitefish decreased as Rainbow Smelt
- numbers increased (Evans and Waring 2011). Similar Lake Whitefish population
- declines following the introduction of Rainbow Smelt have been documented in Maine(Wood 2016).
- 775 While Rainbow Smelt are not a permitted baitfish per the Ontario Recreational Fishing
- 776 Regulations Summary (MNRF 2023a), the species is currently present in the Amable du
- 777 Fond River watershed (e.g., North Tea Lake, Manitou Lake, Kioshkokwi Lake) and
- 778 Petawawa watershed (e.g., Tim Lake, Rosebary Lake, Catfish Lake) in the northern and
- 779 northwestern regions of Algonquin PP (Ridgway et al. 2018). Rainbow Smelt are not
- 780 currently known from the Upper Madawaska drainage (EDDMapS 2023). Additional
- 781 lakes in the Petawawa River watershed are accessible and predicted to be invaded by
- Rainbow Smelt in the future (Ridgway et al. 2018).

783 Northern Pike

- 784 Northern Pike is not native to Algonquin PP (Ridgway and Middel 2020) and was first 785 discovered in the Opeongo River inside the park's southeastern boundary in the 1980s 786 (Strickland 2000). It was then found upstream of the Booth Lake dam (a barrier to fish 787 passage) in 1994, suggesting that more than one individual was purposely transferred 788 via human intervention, and by 1999 four Northern Pike were captured during sampling 789 immediately downstream of the Opeongo Lake dam (Strickland 2000). The dam was 790 specifically designed to prevent the passage of fish, and although fishing within 300 m 791 downstream of the dam and transporting live sport fish overland is prohibited (MNRF 792 2023a), it is possible that Northern Pike will eventually gain access to Opeongo Lake, 793 posing a significant risk to Lake Whitefish survival.
- Studies examining the influence of Northern Pike introductions on the morphology of the
 closely related European Whitefish (*C. lavaretus*) in Sweden found that pike initiate a
 "morphological response" (i.e., altered physiology and physical attributes) in whitefish.
 This response is speculated to result from avoidance of predation (Enbom 2013). Trudel
 et al. (2011) hypothesize that predation of large-bodied Lake Whitefish by Northern Pike
 is likely as they tend to select larger prey items.

800 Human-induced climate change

801 The effects of human-induced climate change on coldwater species such as Lake 802 Whitefish directly stem from (i) increasing water temperature and (ii) changes in winter

803 ice cover, which in turn indirectly alter habitat use, habitat quality and overall survival.

804 Clear evidence of climate change influencing the aquatic ecosystems of Algonquin PP

- is revealed by long-term datasets (Ridgway et al. 2018; Ridgway and Middel 2020). Ice-
- 806 out dates on Opeongo Lake have been recorded since 1964 and exhibit a relatively
- 807 consistent trend, averaging approximately ten days earlier today (The Friends of
- Algonquin Park 2022). Ice-out on Opeongo Lake in 2021 occurred on April 10 (the third
- 809 earliest date recorded), while ice-out in 2022 occurred on April 25 (more consistent with
- 810 the long-term trend line).
- 811 Although projected climate warming is expected to impact smaller lakes more
- 812 significantly than larger lakes, Opeongo Lake exhibits a large surface area and is
- 813 comprised of four smaller lake basins. Opeongo Lake may therefore respond to climate
- 814 change similarly to a series of smaller, interconnected lakes (N. Mandrak pers. comm.
- 815 2023).
- 816 As described below, climate change threatens Lake Whitefish in Opeongo Lake via
- 817 multiple pathways, although further study (and time) is required to gauge the true effect.

818 Reduction in suitable oxythermal habitat

- 819 Lake Whitefish require sufficient levels of DO, which can be influenced by changes in
- temperature (Gorsky et al. 2012). Unusually warm spring water temperatures may
- trigger early onset of thermal stratification, increasing the amount of time in which the
- 822 hypolimnion is physically isolated from the atmosphere (which would otherwise
- replenish DO levels). This effect ultimately results in a decline in hypolimnetic DO and
- 824 increases the likelihood (and longevity) of hypoxia and/or anoxia in a given year.
- 825 Suitable water temperature and DO collectively create an oxythermal habitat envelope
- for Lake Whitefish (and other coldwater fish). Projected climate warming is expected to
- 827 decrease the volume and spatial extent of optimal and/or suitable oxythermal habitat
- 828 conditions (Gorsky et al. 2012; Ridgway et al. 2018; Ridgway and Middel 2020), thereby
- reducing the quantity and/or quality of Lake Whitefish habitat in Opeongo Lake.

830 Increased egg mortality

- 831 Spawning and egg development in Lake Whitefish are linked to water temperature, with
- successful egg development occurring between 0.5 and 10 °C (Gorsky et al. 2012;
- 833 Price 1940). Projected warming may delay the onset of initial and peak spawning by
- 834 Lake Whitefish, decreasing the time available for egg development. Reductions in ice-
- 835 cover may also expose developing eggs to greater wave intensity during storm events
- 836 (particularly in late fall and/or early spring), causing damage or displacement. The
- 837 incidence of egg mortality was related to the timing of ice cover during a study of Lake
- 838 Whitefish in Lake Michigan (Grand Traverse Bay), with early onset of ice cover
- associated with the highest rates of egg survival (Freeberg et al. 1990).

840 Changes in prey availability

- Lake Whitefish emerge in Opeongo Lake within days of ice-out (Cucin and Faber 1985).
- 842 Any changes to ice-out timing may reduce zooplankton prey availability for larval Lake
- 843 Whitefish, unless prey are also able to shift life history strategies (Freeberg et al. 1990;
- 844 Gorsky et al. 2012).

845 Increased incidence of harmful algal blooms

846 Increases in air and water temperature may in turn increase the likelihood of blue-green 847 algae (i.e., cyanobacterial) blooms in Algonquin PP waterbodies, which are also known 848 as harmful algal blooms (HABs). HABs may cause stress and/or ultimate mortality of 849 Lake Whitefish due to a sudden decrease of oxygen (i.e., hypoxia) as excess algae die 850 and subsequent decomposition consumes available oxygen (Ridgway and Middel 851 2020). Local effects of HABs may also include the creation of discreet dead zones 852 which have low to no oxygen, a reduction in sunlight penetration below the water's 853 surface, or a reduction in the ability of fish to forage due to algae limiting their field of 854 view (EPA 2023). Local effects may differ across the lake based on morphometrics 855 within each basin (e.g., water depth, surface area, shape).

856 A cyanobacterial bloom in nearby (and oligotrophic) Dickson Lake has been linked to a 857 series of conditions beginning with late ice-out and early thermal stratification (resulting 858 in incomplete spring mixing), triggering an early onset of hypolimnetic anoxia and 859 increased internal nutrient loading, coupled with elevated summer temperatures and low 860 wind speeds (Favot et al. 2019). The authors of this widely-reported study eliminated 861 the possibility that increased nutrient levels from the broader watershed and/or changes 862 in zooplankton grazing pressure drove the cyanobacterial bloom, and implicated climate 863 change as an "ultimate driver and proximate cause". The well-publicized cyanobacterial 864 bloom in Dickson Lake does not appear to have adversely affected the long-term 865 viability of either Lake Trout or Brook Trout (Salvelinus fontinalis), whose populations 866 guickly recovered (M. Ridgway pers. comm. 2023). The potential implications for Lake 867 Whitefish are unknown but presumed to be similar.

868 Incidental by-catch

869 Angling effort in Opeongo Lake greatly exceeds that of all other lakes in Algonquin PP,

870 with anglers primarily targeting Lake Trout and Smallmouth Bass (Mitchell et al. 2020).

871 MNRF creel data from Opeongo Lake indicates that an average of 8.6 Lake Whitefish

were caught per year by anglers between 2005 and 2019, with an average harvest per

873 year of 5.9 (T. Middel pers. comm. 2023). Estimated rod hours targeting Lake Whitefish 874 within that period averaged only 30.5 hours per year, with several years (2013, 2014,

874 within that period averaged only 30.5 hours per year, with several years (2013, 2014, 2018, 2019) representing no angling effort whatsoever. Overall angling effort targeting

2018, 2019) representing no angling errort whatsoever. Overall angling errort targeting
 876 Lake Whitefish has been negligible historically when compared to other fishes in

877 Opeongo Lake and throughout Algonquin PP (T. Middel pers. comm. 2023).

Angling for Lake Whitefish in Opeongo Lake was prohibited in 2022 (MNRF 2022)
following provincial listing of the large- and small-bodied forms as Threatened. Given

historically low angling effort and low harvest rates per year prior to prohibition,

incidental by-catch likely poses a minor threat and has the greatest likelihood of

882 occurrence when anglers target Lake Trout (which occupies similar though often deeper

883 portions of the lake) rather than Smallmouth Bass or other littoral species (which

884 generally feed in nearshore areas).

885 **1.7 Knowledge gaps**

Bespite historical and recent research interest, there are several gaps in current
knowledge that would benefit from further research and assessment to inform recovery
efforts and future habitat protections. These knowledge gaps are detailed below and
include:

- key physical attributes of the large- and small-bodied forms
- population abundance, structure, and trends
- genetic isolation of forms
- ontogenetic and seasonal variation in habitat use
- spawning habitat
 - larval survival, diet, and dispersal
- trophic niche

895

897 Key physical attributes of the large- and small-bodied forms

898 From the early 1980s until about 2017, research studies focusing on Lake Whitefish in 899 Opeongo Lake (e.g., Ihssen et al. 1981; Challice et al. 2019) along with MNRF fish 900 monitoring programs did not always distinguish between the large- and small-bodied 901 forms (T. Middel pers. comm. 2023). Records of Lake Whitefish from this time period 902 generally represent large-bodied individuals due to biases introduced through sampling 903 methodologies (i.e., small-bodied forms are not typically captured in standard large-904 mesh gillnets; M. Ridgway pers. comm. 2023). A large historical dataset in which the 905 forms were distinguished is available from Kennedy (1943), though certain metrics

906 reported (e.g., maximum age) differ from more recent (unpublished) MNRF data.

907 While there is no scientific debate as to the presence of two physically, physiologically, 908 and genetically distinguishable forms of Lake Whitefish in Opeongo Lake (M. Ridgway 909 pers. comm. 2023), a modern systematic study of their physical characteristics (with a

- 910 focus on key differences) is lacking. It is further unknown whether the large- and small-
- 911 bodied forms can be differentiated at the larval stage, either through visual inspection or
- 912 genetic methods.

913 **Population abundance, structure, and trends**

- 914 Long-term monitoring of fish populations in lakes throughout Algonquin PP is
- 915 undertaken using North American standard (NA1) large-mesh gillnets (T. Middel pers.
- comm. 2023), which are 24.8 m long by 1.8 m high, and consist of eight panels (each
- 917 3.1 m long) with mesh sizes ranging from 38 to 127 mm (i.e., 38, 51, 64, 76, 89, 102,
- 918 114, and 127 mm; Sandstrom et al. 2013). The monitoring program in Algonquin PP
- 919 involves sampling at five-year intervals and represents a modified-version of the
- 920 provincial Broad-scale Monitoring (BsM) program, given shorter-duration net sets (i.e.,
- 921 two-hour rather than overnight; T. Middel pers. comm. 2023). Sampling data from the
- 922 modified-BsM protocol is available from 2013 and 2019, with additional data deriving

- 923 from Summer Profundal Index Netting (SPIN) sampling completed in 2009 and 2010.
- 924 Population estimates have been developed for the large-bodied form (as reported in 925 Colm and Drake 2022) based on this sampling data
- 925 Colm and Drake 2022) based on this sampling data.

The small-bodied form of Lake Whitefish in Opeongo Lake is not typically captured by large-mesh gillnets (M. Ridgway pers. comm. 2023). An Ontario-standard (ON2) smallmesh gillnet is required to survey the small-bodied form, which is 12.5 m long by 1.8 m high, and consists of five panels (each 2.5 m long) with mesh sizes ranging from 13 to 38 mm (i.e., 13, 19, 25, 32, and 38 mm; Sandstrom et al. 2013). In addition to capturing the small-bodied form, small-mesh gillnets will also capture smaller individuals of the large-bodied form.

933 Modern surveys targeting Lake Whitefish specifically (rather than the pelagic and 934 benthic fish community generally) are needed to support rigorous population abundance 935 estimates and guide future management. Targeted surveys for the large-bodied form 936 with standard large-mesh gillnets occurred in 2021, while small-mesh gillnet surveys 937 targeting the small-bodied form occurred in 2018 (T. Middel pers. comm. 2023). The 938 small-bodied form has not been afforded a population estimate due to lack of sufficient 939 data, and population trends are not available for either form at this time (Fung et al. 940 2022). Current information related to population abundance, structure, and trends for 941 both forms is limited or lacking, and thus represents a knowledge gap.

942 Genetic isolation of forms

Recent genetic work has shown that the large- and small-bodied forms of Lake
Whitefish in Opeongo Lake are allopatric (i.e., arose in-situ, rather than arriving from
separate colonization events) and show evidence of limited interbreeding in the past (C.
Wilson pers. comm. 2023). Notwithstanding this, additional studies are needed to
determine whether speciation of the two forms is irreversible or if coalescence between
the two forms may result from future changes in habitat (or other factors). Ontogenetic
and seasonal variation in habitat use

950 Lake Whitefish habitat is known to vary across life stages and seasons. Spawning and 951 larval habitat are relatively well understood; however, ontogenetic shifts in diet and prey 952 specialization are known to occur in age 0 and juvenile Lake Whitefish (Pothoven et al. 953 2014; Pothoven and Olds 2020), suggesting the possibility of differences in habitat use 954 across age classes. Additionally, the timing of certain life processes (e.g., egg 955 development) is poorly understood given the unique challenges associated with 956 documenting year-round habitat use (e.g., beneath ice cover). While Lake Whitefish are 957 known to spawn in rivers (Wood 2016), occupation of creeks which are hydrologically 958 connected to Opeongo Lake (e.g., Costello Creek, Hailstorm Creek) is unknown. 959 Variation in habitat use for all Lake Whitefish age classes in Opeongo Lake (and 960 connected watercourses), and the seasonality of habitat use patterns, represents a 961 knowledge gap.

962 Spawning habitat

963 Little is known about the physical characteristics of Lake Whitefish spawning habitat in 964 Opeongo Lake (M. Ridgway pers. comm. 2023; T. Middel pers. comm. 2023). Lake 965 Whitefish are assumed to spawn in the same areas as Lake Trout, for which 22 966 spawning shoals have been identified (T. Middel pers. comm 2023). Nevertheless, the 967 extent to which Lake Whitefish spawning habitat coincides with areas used by Lake 968 Trout is unknown, and it is further thought that Lake Whitefish spawning habitat may be 969 less spatially restricted (M. Ridgway pers. comm. 2023). The extent to which fine-scale 970 physical attributes such as (among others) substrate type, substrate size and structure, 971 water depths, distance from shore, and fetch control spawning habitat quality in 972 Opeongo Lake remains a key knowledge gap.

973 Larval survival, diet, and dispersal

Apart from previous work by Cucin and Faber (1985), limited survey effort has focused
on understanding the spatial distribution and growth patterns of larval Lake Whitefish in
Opeongo Lake. The diet of larval Lake Whitefish in Opeongo Lake is unknown, and
there is no baseline data upon which to assess annual and long-term trends in larval
survival, diet, and dispersal.

979 Trophic niche

980 Lake Whitefish species pairs in Canada have often evolved in waterbodies where Cisco 981 are absent. In such cases, one Lake Whitefish form (the larger or "normal" form) 982 occupies the typical benthivore (bottom-feeding) foraging niche while the other (the 983 smaller or "dwarf" form) adopts a pelagic/limnetic (open-water) life strategy and feeds 984 on plankton (Bernatchez 2004), effectively acting as a "Cisco mimic" (Ridgway and 985 Middel 2020). This pattern of habitat partitioning has arisen independently in several 986 lakes including Como Lake northwest of Sudbury (Vuorinen et al. 1993) and Big Trout 987 Lake in Algonquin PP (Ridgway and Middel 2020). Other unusual instances of trophic 988 specialization in Lake Whitefish have arisen elsewhere. Lake La Muir in Algonquin PP 989 possesses only the pelagic/limnetic form of Lake Whitefish and lacks a benthic form 990 entirely despite the availability of deep water with sufficient DO (Ridgway and Middel 991 2020).

992 At this time, evidence of habitat partitioning between the large- and small-bodied forms 993 in Opeongo Lake is limited. Kennedy (1943) found that the large-bodied form occupied 994 shallower water (10 m) than the small-bodied form (15 m) in August, but otherwise did 995 not find differences in vertical distribution during the remaining survey period (May to 996 September). It has been speculated that the large-bodied form could co-exist alongside 997 the introduced Cisco in shallower waters (i.e., occupy a pelagic niche) given its larger 998 size and thus greater ability to compete for plankton (J. Colm pers. comm. 2023). 999 Notwithstanding this, gillnets set in the pelagic zone of Opeongo Lake typically only 1000 capture Cisco (M. Ridgway pers. comm. 2023). Current sampling data seems to 1001 suggest that both forms are benthic (M. Ridgway pers. comm. 2023), though the

1002 mechanisms which maintain niche partitioning are unknown. There is a need to confirm 1003 diet and overall trophic niche for both the large- and small-bodied forms individually.

1004 **1.8 Recovery actions completed or underway**

1005 Studies of Lake Whitefish in Opeongo Lake began nearly a century ago when Kennedy 1006 (1943) captured large- and small-bodied morphotypes during sampling with gillnets and 1007 fyke nets deployed in the late 1930s. Since Kennedy's seminal study, researchers 1008 operating out of the Harkness Laboratory of Fisheries Research have made further and 1009 significant contributions to our understanding of Lake Whitefish life history (primarily the 1010 large-bodied form) in Opeongo Lake. Ihssen et al. (1981) explored variation in ecology 1011 and morphology of Lake Whitefish populations across Ontario (including Opeongo 1012 Lake), while Cucin and Faber (1985) considered reproduction and early life history. 1013 Later, Carl and McGuiness (2006) compared the Lake Whitefish community structure in 1014 Opeongo Lake to those of nine other lakes across southcentral Ontario. Most recently, 1015 Challice et al. (2019) used depth stratified gillnet sampling to reveal and model habitat 1016 associations.

Angling for Lake Whitefish (either form) in Opeongo Lake was prohibited in 2022
following provincial listing as Threatened (MNRF 2022). While angling pressure for Lake
Whitefish in Opeongo Lake has been low to negligible over the previous decade (T.
Middel pers. comm. 2023), the prohibition on angling for Lake Whitefish is a statutory
requirement under section 9 of the ESA and provided clarity to anglers and park visitors
that the species (both forms) could no longer be targeted.

Also in 2022, a pamphlet introducing anglers and park visitors to the large- and smallbodied populations of Lake Whitefish was prepared and distributed by park staff at the
fish check station at the Opeongo Lake Access Point (T. Middel pers. comm. 2023).
Recent articles in *The Raven* (LeGros 2022; published by the Friends of Algonquin
Park) and the creel bulletin (N. Lacombe pers. comm. 2023) served to introduce a wide
audience to the uniqueness of Lake Whitefish in Opeongo Lake.

Surveys targeting Lake Whitefish in Opeongo Lake undertaken by MNRF staff occurred
in 2018 (small-bodied) and 2021 (large-bodied). A more comprehensive sampling
program for the small-bodied form is planned for 2024, with preliminary surveys to occur
in 2023 (M. Ridgway pers. comm. 2023).

Additionally, the Algonquin Provincial Park Management Plan (1998) guides day-to-day
management and development activities within Algonquin PP as well as informing
stewardship policies and wildlife management decisions. The management plan also
includes direction regarding species at risk within the park. Per the management plan,
provincially vulnerable species, Threatened, and Endangered species will be prioritized
in management decisions to ensure their protection, which includes encouraging further
studies of species at risk within the park, such as Opeongo Lake Whitefish.

1040

1041 **2.0 Recovery**

1042 2.1 Recommended recovery goal

1043 The recommended long-term recovery goal for Lake Whitefish (large- and small-bodied 1044 populations) in Opeongo Lake is to maintain self-sustaining populations of both forms.

1045 **2.2 Recommended protection and recovery objectives**

1046	The recommended protection and recovery objectives for Lake Whitefish (Opeongo				
1047	Lake large- and small-bodied populations) are:				
1048					
1049	1.	Minimize risk of introducing aquatic invasive and predatory species.			
1050	2.	Refine population abundance estimates and project trends.			
1051	3.	Clarify patterns in habitat occupancy for all life stages to inform habitat			
1052		protection.			
1053	4.	Clarify trophic niche and diet to inform recovery efforts.			
1054	5.	Monitor key water quality parameters to inform recovery efforts.			
1055	6.	Promote awareness of large- and small-bodied Lake Whitefish in Opeongo Lake			

and threats facing them.

1057 **2.3 Recommended approaches to recovery**

Table 4. Recommended approaches to recovery of the Opeongo Lake large- and small-bodied populations of Lake Whitefish in Ontario.

1060 Objective 1: Minimize risk of introducing aquatic invasive and predatory species.

Relative priority	Relative timeframe	Recovery theme	Approach to recovery	Threats or knowledge gaps addressed
Critical	Short-term	Management	 Install boat and gear washing stations at Opeongo Lake access points. Prepare an operations plan to support management and maintenance by park staff. Consider feasibility of multiple stations (e.g., access point, Opeongo Road). Consider operating as inspection stations. 	 Threats: Introduction of invasive aquatic invertebrates
Critical	Ongoing	Management	 1.2 Manage motorboat and angling activity. Limit boat horsepower. Consider the feasibility of further restrictions on boating and angling to reduce risk of aquatic invasive species introduction. 	 Threats: Introduction of invasive aquatic invertebrates Incidental by-catch
Necessary	Short-term	Management	 1.3 Prepare an invasive species rapid response framework. Assess feasibility and effectiveness of post-introduction management options to limit impacts of aquatic invasive species. 	 Threats: Introduction of invasive aquatic invertebrates Introduction of nonindigenous/ predatory fish

DRAFT Recovery Strategy for the Lake Whitefish (Opeongo Lake large- and small-bodied populations) in Ontario

Relative priority	Relative timeframe	Recovery theme	Approach to recovery	Threats or knowledge gaps addressed
Beneficial	Short-term	Management	 1.4 Install signage at the Opeongo Lake boat launch and Annie Bay dam to support aquatic invasive species prevention efforts. Inform anglers and visitors about the risks of aquatic species introductions and best management practices (e.g., drying gear between lakes, not moving live sportfish overland). 	Threats: • Introduction of invasive aquatic invertebrates
Beneficial	Short-term	Management	 1.5 Position park staff at access points (i.e., vehicular and portage) particularly during peak times. Bring gear cleaning supplies and describe best management practices (e.g., drying gear between lakes). 	 Threats: Introduction of invasive aquatic invertebrates

DRAFT Recovery Strategy for the Lake Whitefish (Opeongo Lake large- and small-bodied populations) in Ontario

Relative priority	Relative timeframe	Recovery theme	Approach to recovery	Threats or knowledge gaps addressed
Critical	Ongoing	Inventory, Monitoring and Assessment	 2.1 Establish and deliver a long-term monitoring program. Program design should consider study goals, sampling timing, gear type, gillnet set duration, interval, etc. Program should establish baseline data and provide reliable inputs to population estimates (abundance, genetics, structure and trends), to determine whether the population is self-sustaining. 	 Knowledge gaps: Key physical attributes of the large- and small-bodied forms Population abundance, structure and trends Genetic isolation of forms Ontogenetic and seasonal variation in habitat use Trophic niche

1062 Objective 2: Refine population abundance estimates and project trends.

1063 Objective 3: Clarify patterns in habitat occupancy for all life stages to inform habitat1064 protection.

Relative priority	Relative timeframe	Recovery theme	Approach to recovery	Threats or knowledge gaps addressed
Necessary	Short-term	Inventory, Monitoring and Assessment	 3.1 Locate, delineate and characterize spawning areas for Lake Whitefish (both forms). Undertake annual surveys during the spawning season (November) involving (i) passive acoustic telemetry and/or (ii) opportunistic gillnetting in suitable spawning habitat. Characterize the physical attributes (e.g., depth to substrate, substrate size classes, structure, distance from shore, fetch) of confirmed spawning areas, and compare with other areas which lack spawning activity. Produce spawning habitat mapping (internal to MNRF/Ontario Parks) to advance management goals and inform habitat protection. 	Knowledge gaps: • Spawning habitat
Necessary	Short-term	Inventory, Monitoring and Assessment	 3.2 Clarify larval habitat use. Conduct larval surveys in nearshore (seine) and offshore (tows) areas. Determine timing of emergence, growth and dispersal. Link larval surveys with known spawning areas to clarify hatching success, productivity, and functional value of different spawning areas. 	 Knowledge gaps: Larval survival, diet and dispersal

DRAFT Recovery Strategy for the Lake Whitefish (Opeongo Lake large- and small-bodied populations) in Ontario

Relative priority	Relative timeframe	Recovery theme	Approach to recovery	Threats or knowledge gaps addressed
Necessary	Short-term	Monitoring and Assessment	 3.3 Clarify seasonal habitat use for adults. Assess movement and occupancy patterns throughout the year through a combination of (1) passive acoustic telemetry and (2) gillnetting in specific habitats and time-periods. Confirm whether hydrologically connected watercourses (e.g., Costello Creek, Hailstorm Creek) provide important habitat (e.g., for spawning) and/or seasonal habitat (e.g., when the lake is well-mixed). Determine the functional value, spatial distribution, and importance of different habitat protection. 	 Knowledge gaps: Ontogenetic and seasonal variation in habitat use

1066 Objective 4: Clarify trophic niche and diet to inform recovery efforts.

Relative priority	Relative timeframe	Recovery theme	Approach to recovery	Threats or knowledge gaps addressed
Beneficial	Short-term	Monitoring and Assessment, Research	 4.1 Clarify diet and trophic niche for adults to inform recovery efforts. Conduct isotopic analysis to reveal differences (if any) in trophic niche between the large- and small-bodied forms. Conduct stomach contents analysis to complement the isotopic analysis. 	Knowledge gaps: • Trophic niche
Beneficial	Short-term	Monitoring and Assessment, Research	 4.2 Clarify diet for larvae to inform recovery efforts. Conduct isotopic analysis on larvae. Conduct stomach contents analysis to complement the isotopic analysis. Sample zooplankton during larval surveys to confirm prey availability. 	Knowledge gaps: • Larval diet and dispersal

1067 Objective 5: Monitor key water quality parameters to inform recovery efforts.

Relative priority	Relative timeframe	Recovery theme	Approach to recovery	Threats or knowledge gaps addressed
Beneficial	Ongoing	Monitoring and Assessment, Research	 5.1 Prepare and implement an ongoing water quality monitoring program to inform recovery efforts. Monitoring program could be implemented concurrently with targeted Lake Whitefish surveys. Monitor key chemical parameters including (at a minimum) DO, temperature, calcium, and pH at stratified depths. Continue ice-out monitoring. 	 Threats: Human-induced climate change Knowledge gaps: Ontogenetic and seasonal variation in habitat use

1068

1069 Objective 6: Promote awareness of large- and small-bodied Lake Whitefish in Opeongo1070 Lake and threats facing them.

Relative priority	Relative timeframe	Recovery theme	Approach to recovery	Threats or knowledge gaps addressed
Necessary	Ongoing	Education and Outreach	 6.1 Disseminate information to park staff and visitors. Install educational signage at the Opeongo Lake Access Point (#11). Create and disseminate educational materials (e.g., pamphlets) and deliver lectures/workshops at the Visitors Centre, Opeongo Lake Access Point (#11) and other strategic areas. Build on pre-existing exhibit at the Visitors Centre to incorporate Lake Whitefish information. 	 Threats: Introduction of invasive aquatic invertebrates Introduction of nonindigenous/predatory fish Incidental by-catch

1071

1072 Narrative to support approaches to recovery

1073 The recommended long term recovery goal for Lake Whitefish in Opeongo Lake

- 1074 emphasizes the need to maintain a "self-sustaining" population of both forms. The
- 1075 recovery goal does not reference increasing the size of either population (through
- 1076 habitat enhancement, etc.) as there is currently no evidence suggesting that this would 1077 contribute meaningfully to recovery efforts and/or be justified in terms of resource
- 1077 contribute meaningfully to recovery efforts and/or be justified in terms of resource
 1078 expenditure. Implementation of the monitoring program and other recovery approaches
- 1079 outlined herein may reveal that certain strategic enhancement efforts (e.g.,
- 1080 improvement or creation of spawning habitat) would be beneficial or even necessary,
- 1081 but data which support such a conclusion is lacking at this time.
- 1082 Wherever possible, all recommended survey, sampling/monitoring and research efforts 1083 should distinguish between the large- and small-bodied forms. This is not explicitly 1084 stated in the recovery objectives and approaches (for brevity) but is implied. For 1085 example, fish sampled during spawning surveys (via strategic gillnetting) should be 1086 differentiated at each discrete sampling area (if possible) to determine whether the 1087 timing and/or location of spawning habitats overlap between the two forms. This will 1088 assist with identifying reproductive barriers, which may be prezygotic (i.e., arising prior 1089 to reproduction) or postzygotic (i.e., arising after zygote formation and hampering 1090 embryo development). Additionally, research program design should strive to minimize 1091 mortality (to the extent possible). Instances of unavoidable mortality will allow for 1092 additional morphometric and genetic study of the two forms. All research activities must 1093 employ gear which has been sterilized to avoid the risk of aquatic invasive species 1094 introductions.

1095Minimize threats associated with the introduction of aquatic invasive and predatory1096species

- 1097 The introduction of aquatic invasive species (AIS) and nonindigenous predatory fish poses a severe risk to both forms of Lake Whitefish in Opeongo Lake. Collapse of the 1098 1099 Lake Whitefish species pair in Como Lake (and replacement with a single, larger 1100 species) offers an instructive and disconcerting lesson on how guickly trophic effects 1101 can reverberate through a lake ecosystem following the introduction of Spiny Water 1102 Flea (Reid et al. 2017). Invasive zooplankton such as Spiny Water Flea, Fishhook 1103 Water Flea and others have the greatest likelihood of transfer to Opeongo Lake via 1104 watercraft and/or gear associated with anglers having recently visited an invaded 1105 waterbody. Predatory fishes whose historical range fell beyond the boundaries of 1106 Algonquin PP now occur in close proximity to Opeongo Lake: Northern Pike gained 1107 access to Tip Up Lake below the Opeongo Lake dam nearly three decades ago, while 1108 Rainbow Smelt occurs in at least six lakes extending across the northern region of the 1109 park.
- 1110 There are many angling restrictions in Opeongo Lake which seek to limit the risk of
- 1111 introduction and transfer of AIS, including prohibitions on using live bait and fishing
- 1112 within 300 m downstream of the Opeongo River dam (MNRF 2023a). Still, Opeongo
- 1113 Lake is particularly susceptible to introductions of AIS and predatory fish given vehicular

- 1114 access from Highway 60, intense angling and visitor interest, and permissibility of
- 1115 motorboats with no horsepower limits (Ridgway et al. 2018). On a busy summer day,
- 1116 100 boats may be launched from the Opeongo Lake Access Point (N. Lacombe pers.
- 1117 comm. 2023).

1118 AIS risk mitigation on Opeongo Lake benefits from the fact that only a single boat and

- 1119 parking access point is available to visitors. Installation of a mandatory boat and gear
- 1120 washing station(s), with an accompanying operations plan to support management by
- 1121 park staff, is considered a critical, short-term recovery activity. Despite this, there are
- significant implementation challenges associated with the management of such stations
- by park staff given the sheer volume of boats, timing (e.g., boats may be launched as early as 5:00 a.m.), contaminated fishing gear, and enforcement (P. Gelok pers. comm.
- 1125 2023). To partly address these issues, boat and gear wash stations could be
- 1126 established in multiple locations; for example, at both the Opeongo Lake Access Point
- and on Opeongo Road in a suitable location north of Highway 60. Effectiveness would
- 1128 likely be improved if the wash stations were treated as inspection stations, which would
- 1129 require additional commitment and resources from park staff.
- 1130 Given the likelihood and severity of Spiny Water Flea establishment, and due to the
- aforementioned challenges with wash stations, there is a need to consider more
- 1132 effective measures to control motorboats and alter angling activity on Opeongo Lake to
- 1133 reduce the likelihood of Spiny Water Flea establishment. Establishing reasonable
- horsepower limits could be implemented swiftly to reduce traffic on the lake and would
- 1135 lessen the risk of invasive invertebrate introductions to some degree (Ridgway et al.2018).
- 1137 An invasive species rapid response framework specific to Algonquin PP should be
- 1138 developed to guide efforts following detection of an introduced AIS or predatory fish,
- 1139 which balances the feasibility and effectiveness of various response options (e.g.,
- 1140 eradication, containment, control). Although eradication may not be feasible, other
- 1141 management options such as containment or control may reduce impacts and
- 1142 spread of AIS. Similar frameworks from other jurisdictions may serve as a guide,
- 1143 including the Invasive Species Early Detection and Rapid Response Plan for British
- 1144 Columbia (IMISWG 2014).
- 1145 Installation of signage at portage access points would emphasize the risks of AIS to
- 1146 Opeongo Lake to visitors, and reinforce best management practices (e.g., cleaning
- and/or drying gear before use in another waterbody, watercraft cleaning). Park staff
 should also be stationed at the Opeongo Lake Access Point and portages with cleaning
- 1149 supplies and educational materials outlining best management practices for reducing
- 1150 the spread of invasive zooplankton.
 - i 150 the spread of invasive zooplankton.

1151 Refine population abundance estimates and project trends

- 1152 Much of what is known about Lake Whitefish in Opeongo Lake has emerged from
- 1153 research efforts over the past several decades (e.g., Challice et al. 2019; Cucin and
- 1154 Faber 1985; Ihssen et al. 1981; Kennedy 1943) and sampling efforts by MNRF staff
- since 2009 (e.g., SPIN and modified-BsM surveys). There are limitations with existing

- 1156 datasets, including that most do not distinguish between the large- and small-bodied
- 1157 forms. The small-bodied form in Opeongo Lake is not effectively captured by large-
- 1158 mesh gillnets (M. Ridgway pers. comm. 2023), suggesting that most published and
- 1159 unpublished data pertains only to the large-bodied form. Further, current population
- estimates of the large-bodied form are based on sampling data focused on the fish
- 1161 community generally (rather than Lake Whitefish specifically) and are insufficient to
- 1162 model population trajectories (Fung et al. 2022).
- 1163 Additional sampling is needed at routine intervals to (i) verify and/or refine previous
- 1164 population estimates of the large-bodied form, (ii) develop a defensible population
- 1165 estimate of the small-bodied form and (iii) project trends for both forms. Given the high
- 1166 incidence of Lake Whitefish mortality during gillnetting (i.e., approximately 95%, M.
- 1167 Ridgway pers. comm. 2023), the regularity of monitoring should be selected in a way
- that minimizes impact. Unavoidable mortality does offer copious samples upon which
- 1169 modern morphometric and genetic analysis can be performed. Most individuals cannot
- be assigned to form without dissection (M. Ridgway pers. comm. 2023), which allows
- 1171 for analysis of age structures and confirmation of reproductive status. If a methodology
- 1172 facilitating visual identification of live specimens could be developed (i.e., supported by 1173 growth curves and/or discovery of additional and reliable physical differences) this could
- 1174 assist with minimizing mortality (and permit acoustic telemetry of the small-bodied form).

1175 Clarify patterns in habitat occupancy for all life stages

- 1176 Many aspects of Lake Whitefish biology and life history are understood generally across
- 1177 its distribution; however, the uniqueness of the large- and small-bodied forms in
- 1178 Opeongo Lake suggests that extrapolation from other populations (in Ontario or
- 1179 elsewhere) may not be appropriate. Lake Whitefish spawning locations in Opeongo
- 1180 Lake are assumed to overlap with those of Lake Trout, but few are known with certainty,
- 1181 nor have any been treated to modern study (T. Middel pers. comm. 2023; M. Ridgway 1182 pers. comm. 2023). Other key attributes of life history which are essential for informing
- pers. comm. 2023). Other key attributes of life history which are essential for informing
 management and conservation such as seasonal/winter habitat use, potential
- 1184 occupation of connected creeks (outside of thermal stratification) and timing of larval
- 1185 dispersal are based on limited empirical study dating back several decades or are
- 1186 inferred from Lake Whitefish populations elsewhere.
- 1187 Developing a better understanding of habitat use within Opeongo Lake across forms,
- 1188 age classes, and seasons will inform future management and protection. Critical to this
- 1189 endeavour is the identification, delineation and characterization of all spawning areas,
- allowing for differentiation and comparisons with areas where spawning activity has not
- been documented. Such efforts may also clarify the functional value of different
- spawning areas and their relative productivity, particularly when considered in tandem
- 1193 with the results of offshore (ichthyoplankton tows) and nearshore (seine netting) larval
- 1194 sampling.
- 1195 A multi-disciplinary team from DFO, MNRF, and several Ontario universities recently
- 1196 installed acoustic receiver arrays (InnovaSea) in Smoke Lake, Canoe Lake, and Tea
- 1197 Lake to assess fish movement patterns (M. Ridgway et al. 2021). These lakes are
- 1198 considerably smaller than Opeongo Lake, and if all 149 receivers were relocated to

- 1199 Opeongo Lake they would only sufficiently cover the South Arm (M. Ridgway pers.
- 1200 comm. 2023). Despite the obvious challenges and costs associated with installing a
- 1201 receiver array in Opeongo Lake (or in a particular basin), the resulting data would
- 1202 significantly advance knowledge of seasonal habitat use and movement patterns over a
- 1203 multi-year timeframe. The acoustic data would be comparable with the results of
- 1204 strategic gillnetting (e.g., in potential spawning habitat during November, in connected
- streams) to offer a more fulsome picture of Lake Whitefish habitat use (for both forms)
- 1206 over time and throughout the lake.

1207 Clarify trophic niche and diet

- 1208 Previous work by Sandercock (1964) and unpublished data collected by the MNRF in
- 1209 the 1980s revealed much of what is known about Lake Whitefish diet in Opeongo Lake
- 1210 through stomach contents analysis. Modern studies should combine stomach contents
- analysis and isotopic analysis using stable isotopes to clarify the predominant prey
- 1212 items for Lake Whitefish during all life stages. Further analysis of diet (coupled with the
- 1213 results of regular sampling and acoustic telemetry) is intended to resolve longstanding
- ambiguity regarding trophic niche, particularly whether the large- and small-bodied
- 1215 forms occupy a pelagic/limnetic and/or benthic position.

1216 Monitor key water quality parameters

- 1217 There are several pathways through which the indirect effects of climate change could
- 1218 adversely affect the quantity or quality of habitat for Lake Whitefish in Opeongo Lake.
- 1219 This includes reducing the availability of suitable oxythermal habitat (i.e., with sufficient
- 1220 DO and appropriate temperature), increasing egg failure (through changes in ice cover),
- altering prey composition and availability, and increasing the incidence of HABs. A
- routine monitoring program should be prepared and implemented wherein chemical
- 1223 parameters which are known to (or may) affect Lake Whitefish growth and survival
- 1224 (directly or indirectly) are analyzed, such as DO, temperature, calcium, and pH. Annual
- 1225 monitoring of ice-out dates must also continue.

1226 **Promote awareness**

- 1227 Opeongo Lake is easily accessible to park visitors from Highway 60 and offers a
- 1228 centralized launching point for backcountry camping throughout the park. Ease of
- 1229 access facilitates interest from anglers, campers, and other visitors, furthered by
- 1230 the permissibility of (and lack of horsepower restrictions on) motorboats. Awareness
- 1231 and outreach initiatives such as installing educational signage at the Opeongo Lake
- 1232 Access Point focused on the uniqueness and importance of Lake Whitefish (and the
- adverse effects of AIS) would be highly visible to many visitors. There is further
- 1234 opportunity to develop educational materials for dissemination at other strategic
- 1235 locations (e.g., permit offices), discuss threats and ongoing research in published form 1236 (e.g., additional publications in *The Raven*) and produce displays for exhibition at the
- 1237 Visitors Centre.

1238 **2.4** Area for consideration in developing a habitat regulation

Under the ESA, a recovery strategy must include a recommendation to the Minister of the Environment, Conservation and Parks on the area that should be considered if a habitat regulation is developed. A habitat regulation is a legal instrument that prescribes an area that will be protected as the habitat of the species. The recommendation provided below by the author will be one of many sources considered by the Minister, including information that may become newly available following the completion of the recovery strategy should a habitat regulation be developed for this species.

1246 Lake Whitefish have been documented in all four basins of Opeongo Lake (see Figure 1247 3), though summer habitat use (i.e., following stratification) is restricted to areas with 1248 suitable thermal characteristics (i.e., hypolimnion). Occupation of connected creek 1249 systems including Costello Creek and Hailstorm Creek is possible (particularly when the 1250 lake is well mixed) but not known. Spawning shoals have not been systematically 1251 documented but may roughly coincide with those used by Lake Trout. Considerable 1252 monitoring and research efforts are needed (and recommended herein) to clarify the 1253 spatial distribution of Lake Whitefish (both forms) in Opeongo Lake across seasons and 1254 life stages.

1255 It is well established that upland/terrestrial riparian zones adjacent to waterbodies 1256 provide indirect (and sometimes critically important) habitat for certain species (or life 1257 stages) of freshwater fish. Alternatively, benthivores which occupy a profundal niche in 1258 lake-environments are less functionally reliant upon riparian condition or changes in 1259 riparian function (Caskenette et al. 2021; Richardson et al. 2010). As a coldwater fish 1260 that is largely restricted to deep waters (at least during summer), the persistence of both 1261 forms of Lake Whitefish in Opeongo Lake is likely insensitive to riparian conditions (T. Middel pers. comm. 2023, J. Colm pers. comm. 2023, A. Drake pers. comm. 2023, N. 1262 1263 Mandrak pers. comm. 2023, M. Ridgway pers. comm. 2023). Thus, the riparian zone 1264 surrounding Opeongo Lake does not appear to constitute "habitat" as defined in the 1265 ESA.

1266 Given significant knowledge gaps in life history and habitat occupation – both for Lake 1267 Whitefish generally and the large- and small bodied forms individually – and Opeongo 1268 Lake's location within a protected area, a habitat regulation may not be required at this 1269 time. Should a habitat regulation be developed in the future, it is recommended to 1270 include all portions of Opeongo Lake consisting of rocky shoals 10 to 50 m offshore with 1271 depths ranging from 3 to 5 m (i.e., suitable spawning and nursery habitat) and deep 1272 water areas with water depths ranging from 6 to 32 m (i.e., suitable feeding habitat for 1273 juveniles and adults). Further refinement of this habitat recommendation may be 1274 possible once more information pertaining to habitat occupancy is revealed through 1275 future survey and sampling efforts.

1276 Glossary

- Adaptive radiation: process in which organisms diversify rapidly from an ancestral
 species into a multitude of new forms, particularly when a change in the
 environment makes new resources available, alters biotic interactions or opens
 new environmental niches.
- 1281 Adipose fin: A soft, fleshy fin located behind the dorsal fin and just forward of the caudal 1282 fin, found in fish of certain families, believed to have some sensory function.
- 1283 Allopatric: A group of organisms which are geographically isolated.
- Annulus (pl. Annuli): Annual markings (rings) produced on fish scales in response to
 seasonal growth patterns.
- 1286 Benthivore: Fish that prey on shellfish, crustaceans and other small invertebrates that 1287 dwell on the lake bottom or seafloor.
- 1288 Caudal: Referring to the posterior or tail.
- Committee on the Status of Endangered Wildlife in Canada (COSEWIC): The
 committee established under section 14 of the Species at Risk Act that is
 responsible for assessing and classifying species at risk in Canada.
- Committee on the Status of Species at Risk in Ontario (COSSARO): The committee
 established under section 3 of the *Endangered Species Act, 2007* that is
 responsible for assessing and classifying species at risk in Ontario.
- 1295 Conservation status rank: A rank assigned to a species or ecological community that 1296 primarily conveys the degree of rarity of the species or community at the global 1297 (G), national (N) or subnational (S) level. These ranks, termed G-rank, N-rank 1298 and S-rank, are not legal designations. Ranks are determined by NatureServe 1299 and, in the case of Ontario's S-rank, by Ontario's Natural Heritage Information 1300 Centre. The conservation status of a species or ecosystem is designated by a 1301 number from 1 to 5, preceded by the letter G, N or S reflecting the appropriate 1302 geographic scale of the assessment. The numbers mean the following:
- 1303 1 = critically imperiled
- 1304 2 = imperiled
- 1305 3 = vulnerable
- 1306 4 = apparently secure
- 1307 5 = secure
- 1308 NR = not yet ranked
- 1309 Cycloid: Thin, rounded scales which overlap.

- Diel vertical movement: Also known as diurnal vertical migration. Pattern of movement
 typical of certain aquatic organisms, involving changes in occupied water depth
 across a 24-hour period.
- 1313 Dorsal: Referring or related to the back or upper side of an organism's body.
- 1314 Endangered Species Act, 2007 (ESA): The provincial legislation that provides protection
 1315 to species at risk in Ontario.
- 1316 Epilimnetic (Epilimnion): Referring to the surface layer in a body of water.
- 1317 Fork length: A fish's body length measured from the tip of its snout to the fork of the tail.
- Founder effects: Reduced genetic diversity in a population, arising from descendancefrom a small number of colonizing ancestors.
- 1320 Genetic drift: Changes in the gene pool of a small population owing to random chance1321 events.
- 1322 Gill rakers: Bony or cartilaginous projections from the gill arch which serve to sieve and 1323 retain food particles.
- 1324 Hypolimnion: Deeper and colder layer in a thermally stratified body of water.
- 1325 Interstitial space: Open areas or cavities between particles of substrate.
- 1326 Limnetic: Referring to (living in) an open body of water.
- 1327 Melanophore: Specialized cells filled with the dark pigment melanin.
- 1328 Morphotype: Group of different types of individuals of the same species.
- 1329 Nuptial tubercles: Raised structures made of keratin typically shed after breeding.
- Oligotrophic: Lake or water body with relatively low productivity as a result of poornutrient supply.
- 1332 Ontogenetic: of or relating to the origin and development of individual organisms.
- 1333 Oxythermal: Referring to both oxygen and temperature collectively.
- 1334 Pelagic: Referring to open water.
- 1335Pelvic axillary process: A small, triangular projection at the upper end of the base of the
pelvic fin.
- 1337 Postzygotic (reproductive barrier): Arising after zygote formation and hampering embryo
 1338 development.

- 1339 Prezygotic (reproductive barrier): Arising prior to reproduction.
- 1340 Propagule (pl. Propagules): A structure which may give rise to a new individual1341 organism.
- 1342 Rod hours: Number of hours spent by an angler targeting a particular species.
- 1343Species at Risk Act (SARA): The federal legislation that provides protection to species1344at risk in Canada. This Act establishes Schedule 1 as the legal list of wildlife1345species at risk. Schedules 2 and 3 contain lists of species that at the time the Act1346came into force needed to be reassessed. After species on Schedule 2 and 3 are1347reassessed and found to be at risk, they undergo the SARA listing process to be1348included in Schedule 1.
- Species at Risk in Ontario (SARO) List: The regulation made under section 7 of the
 Endangered Species Act, 2007 that provides the official status classification of
 species at risk in Ontario. This list was first published in 2004 as a policy and
 became a regulation in 2008 (Ontario Regulation 230/08).
- 1353 Standard length: A fish's body length from the tip of its nose to the end of its last1354 vertebrae.
- 1355Thermocline: Transition layer between warmer, less dense water at the surface and1356cooler, denser water below; a product of lake stratification in summer.
- Thermal stratification: Settling of colder water below warmer water in a waterbody,
 producing layers with distinct thermal characteristics.
- 1359 Trophic Niche: The unique position an organism occupies in a food web.

1360 List of abbreviations

- 1361 AIS: Aquatic Invasive Species
- 1362 CI: Confidence Interval
- 1363 COSEWIC: Committee on the Status of Endangered Wildlife in Canada
- 1364 COSSARO: Committee on the Status of Species at Risk in Ontario
- 1365 CWS: Canadian Wildlife Service
- 1366 DO: Dissolved Oxygen
- 1367 DU: Designatable Unit
- 1368 DFO: Fisheries and Oceans Canada
- 1369 ESA: Ontario's Endangered Species Act, 2007
- 1370 FL: Fork Length
- 1371 HAB: Harmful Algal Bloom
- 1372 ISBN: International Standard Book Number
- 1373 MECP: Ministry of the Environment, Conservation and Parks
- 1374 MNRF: Ministry of Natural Resources and Forestry

- 1375 MVP: Minimum Viable Population
- 1376 PP: Provincial Park
- 1377 ROM: Royal Ontario Museum
- 1378 SARA: Canada's Species at Risk Act
- 1379 SARO List: Species at Risk in Ontario List
- 1380 SD: Standard Deviation
- 1381 SL: Standard Length

1382 **References**

- Bernard, A. 2006. "Cryptic Structure and Diversity of Lake Whitefish (Coregonus clupeaformis) in Ontario Waters". Master's thesis, University of Guelph.
- Bernard, A. M., M. M. Ferguson, D. L.G. Noakes, B. J. Morrison, and C. C. Wilson.
 2009. "How Different Is Different? Defining Management and Conservation Units for a Problematic Exploited Species". *Canadian Journal of Fisheries and Aquatic*
- 1388 Sciences 66 (9): 1617–30. https://doi.org/10.1139/F09-106.
- Bernatchez, L. 2004. "Ecological Theory of Adaptive Radiation: An Empirical
 Assessment from Coregonines Fishes (Salmoniformes)". In *Evolution Illuminated:*Salmon and Their Relatives, edited by A. P. Hendry and S. C. Stearns, 175–207.
 New York: Oxford University Press.
- Bernatchez, L., and J. J. Dodson. 1991. "Phylogeographic Structure of Mitochondrial
 DNA of the Lake Whitefish (Coregonus clupeaformis) and Its Relation to
 Pleistocene Glaciations". *Evolution* 45 (4): 1016–35.
- Bernatchez, L., S. Renaut, A. R. Whiteley, N. Derome, J. Jeukens, L. Landry, G. Lu, et
 al. 2010. "On the Origin of Species: Insights from the Ecological Genomics of Lake
 Whitefish". *Philosophical Transactions of the Royal Society B: Biological Sciences*365 (1547): 1783–1800. https://doi.org/10.1098/rstb.2009.0274.
- Carl, L. M., and F. McGuiness. 2006. "Lake Whitefish and Lake Herring Population
 Structure and Niche in Ten South-Central Ontario Lakes". *Environmental Biology of Fishes* 75 (3): 315–23. https://doi.org/10.1007/s10641-006-0030-4.
- Caskenette, A., T. Durhack, S. Hnytka, C. Kovachik, and E. Enders. 2021. "Evidence of
 Effect of Riparian Attributes on Listed Freshwater Fishes and Mussels and Their
 Aquatic Critical Habitat: A Systematic Map Protocol". *Environmental Evidence* 10
 (18): 1–10. https://doi.org/10.1186/s13750-021-00231-1.
- 1407 Challice, A. R., S. W. Milne, and M. S. Ridgway. 2019. "Does Habitat Occupancy by
 1408 Lake Trout and Lake Whitefish in Large Lakes Match Published Thermal Habitat
 1409 Envelopes?" *Ecology of Freshwater Fish* 28 (4): 611–23.
- 1410 https://doi.org/10.1111/eff.12479.

- 1411 Christie, G. C., and H. A. Regier. 1988. "Measures of Optimal Thermal Habitat and Their
 1412 Relationship to Yields for Four Commercial Fish Species." *Canadian Journal of*1413 *Fisheries and Aquatic Sciences* 45 (2): 301–14.
- 1414 Colm, J., and A. R. Drake. 2022. "Information in Support of a Recovery Potential
 1415 Assessment of Lake Whitefish (Coregonus Clupeaformis), Lake Opeongo Large 1416 Dedied and Oreall Redied Design stable Units". Otherway
- 1416 Bodied and Small-Bodied Designatable Units". Ottawa.
- 1417 COSEWIC. 2005. "COSEWIC Assessment and Update Status Report on the Lake
 1418 Whitefish (Lake Simcoe Population) Coregonus Clupeaformis in Canada". Ottawa.
- 1419 ——. 2018. "Whitefish (Coregonus Spp.): COSEWIC Assessment and Status Report".
- 1420 Cucin, D., and D. J. Faber. 1985. "Early Life Studies of Lake Whitefish (Coregonus
 1421 Clupeaformis), Cisco (Coregonus Artedii), and Yellow Perch (Perca Flavescens) in
 1422 Lake Opeongo, Ontario".
- 1423 Cunningham, K. E., and E. S. Dunlop. 2023. "Declines in Lake Whitefish Larval
 1424 Densities after Dreissenid Mussel Establishment in Lake Huron". *Journal of Great*1425 *Lakes Research* In Press. https://doi.org/10.1016/j.jglr.2022.12.015.
- 1426 DeWeese, N. E., Favot, E. J., Branstrator, D. K. et al. 2021. Early presence of
 1427 Bythotrephes cederströmii (Cladocera: Cercopagidae) in lake sediments in North
 1428 America: evidence or artifact? *Journal of Paleolimnology* 66, 389–405.
- 1429 DFO. 2013. "Proceedings of the National Risk Assessment of Zebra Mussel, Quagga
 1430 Mussel and Dark Falsemussel". https://waves-vagues.dfo-mpo.gc.ca/library1431 bibliotheque/348616.pdf.
- 1432 DFO. 2022. "Proceedings of the Regional Peer Review of the Recovery Potential
 1433 Assessment for Lake Whitefish (*Coregonus clupeaformis*), Lake Opeongo large1434 bodied Designatable Unit and Lake Opeongo small-bodied Designatable Unit".
 1435 https://www.as.waguea.dfa.mpa.ga.as/library.bibliothegue//41062262.pdf
- 1435 https://waves-vagues.dfo-mpo.gc.ca/library-bibliotheque/41063363.pdf.
- EDDMapS. 2023. Early Detection & Distribution Mapping System. The University of
 Georgia Center for Invasive Species and Ecosystem Health.
 http://www.eddmaps.org/; last accessed May 2, 2023.
- Enbom, M. 2013. "Whitefish in Northern Sweden, A Study of Head Morphology betweenDifferent Morphs of Whitefish". UMEA University.
- 1441 EPA. 2023. "Nutrient Pollution, The Effects".
- 1442 https://www.epa.gov/nutrientpollution/effects; last accessed June 19, 2023.
- Evans, D., and P. Waring. 2011. "Changes in the Multispecies, Winter Angling Fishery of
 Lake Simcoe, Ontario, 1961–83: Invasion by Rainbow Smelt, Osmerus Mordax, and
 the Roles of Intra- and Interspecific Interactions". *Canadian Journal of Fisheries and*Aquatic Sciences 44.

- Evans, D., and D. Loftus. 1987. "Colonization of Inland Lakes in the Great Lakes Region
 by Rainbow Smelt, Osmerus Mordax: Their Freshwater Niche and Effects on
 Indigenous Fishes". *Canadian Journal of Fisheries and Aquatic Sciences* 44 (52):
 249–66.
- Favot, E., J., K. M. Rühland, A. M. DeSellas, R. Ingram, A. M. Paterson, and J. P. Smol.
 2019. "Climate Variability Promotes Unprecedented Cyanobacterial Blooms in a
 Remote, Oligotrophic Ontario Lake: Evidence from Paleolimnology". *Journal of Paleolimnology*. https://doi.org/10.1007/s10933-019-00074-4.
- Findlay, C. S., D. G. Bert, and L. Zheng. 2000. "Effect of Introduced Piscivores on Native
 Minnow Communities in Adirondack Lakes". *Canadian Journal of Fisheries and Aquatic Sciences* 57 (3): 570–80. https://doi.org/10.1139/cjfas-57-3-570.
- Freeberg, M. H., William W. T., and R. W. Brown. 1990. "Effect of Egg and Larval
 Survival on Year-Class Strength of Lake Whitefish in Grand Traverse Bay, Lake
 Michigan". *Transactions of the American Fisheries Society* 119 (1): 92–100.
- Fung, S. R., A. S. van der Lee, and M. A. Koops. 2022. "Recovery Potential Modelling of
 Lake Whitefish (Coregonus Clupeaformis) in Lake Opeongo, Canada".
- George, E. M., M. P. Hare, D. L. Crabtree, B. F. Lantry, and L. G. Rudstam. 2018.
 "Comparison of Genetic and Visual Identification of Cisco and Lake Whitefish
 Larvae from Chaumont Bay, Lake Ontario". *Canadian Journal of Fisheries and Aquatic Sciences* 75 (8): 1329–36.
- Gertzen, E. L., and B. Leung. 2011. "Predicting the Spread of Invasive Species in an
 Uncertain World: Accommodating Multiple Vectors and Gaps in Temporal and
 Spatial Data for Bythotrephes Longimanus". *Biological Invasions* 13 (11): 2433–44.
 https://doi.org/10.1007/s10530-011-0082-z.
- Gorsky, D., J. Zydlewski, and D. Basley. 2012. "Characterizing Seasonal Habitat Use
 and Diel Vertical Activity of Lake Whitefish in Clear Lake, Maine, as Determined
 with Acoustic Telemetry". *Transactions of the American Fisheries Society* 141 (3):
 761–71. https://doi.org/10.1080/00028487.2012.675905.
- Hackney, P. A. 1973. "Ecology of the Burbot (Lota Lota) with Special Reference to Its
 Role in the Lake Opeongo Fish Community". Toronto: University of Toronto.
- Hincks, S. S., and G. L. Mackie. 1997. "Effects of PH, Calcium, Alkalinity, Hardness, and
 Chlorophyll on the Survival, Growth, and Reproductive Success of Zebra Mussel
 (Dreissena Polymorpha) in Ontario Lakes". *Canadian Journal of Fisheries and Aquatic Sciences* 54 (9): 2049–57. https://doi.org/10.1139/cjfas-54-9-2049.

<sup>Holm, E., N. E. Mandrak, and M., E. Burridge. 2021. A Field Guide to Freshwater Fishes
of Ontario. Second. Toronto: Royal Ontario Museum.</sup>

- 1483 Ihssen, P. E., D. O. Evans, W. J. Christie, J. A. Reckhan, and R. L. DesJardine. 1981.
- 1484 "Life History, Morphology, and Electrophoretic Characteristics of Five Allopatric
 1485 Stocks of Lake Whitefish (Coregonus clupeaformis) in the Great Lakes Region".
- 1486 Canadian Journal of Fisheries and Aquatic Sciences 38: 1790–1807.
- 1487 IMISWG. 2014. "Invasive Species Early Detection and Raid Response Plan for BritishColumbia".
- Jacobs, M. J., and H. J. MacIsaac. 2007. "Fouling of Fishing Line by the Waterflea
 Cercopagis Pengoi: A Mechanism of Human-Mediated Dispersal of Zooplankton?" *Hydrobiologia* 583 (1): 119–26. https://doi.org/10.1007/s10750-006-0487-3.
- Johnson, J. H., J. E. McKenna, M. A. Chalupnicki, T. Wallbridge, and R. Chiavelli. 2009.
 "Feeding Ecology of Lake Whitefish Larvae in Eastern Lake Ontario". *Journal of Great Lakes Research* 35 (4): 603–7.
- Kennedy, W. A. 1943. "The Whitefish, Coregonus Clupeaformis (Mitchill), of Lake
 Opeongo, Algonquin Park, Ontario". *Pub. Onto Fish. Res. Lab.* Vol. 46. Biol. 47.
 Pub.
- LeGros, D. 2022. "Another Fish Story". *The Raven,* May 1, 2022, 1–2.
 https://www.algonquinpark.on.ca/pdf/raven_2022_1.pdf.
- Loftus, D., and P. Hulsmann. 2011. "Predation on Larval Lake Whitefish (Coregonus Clupeaformis) and Lake Herring (C. artedii) by Adult Rainbow Smelt (Osmerus Mordax)". *Canadian Journal of Fisheries and Aquatic Sciences* 43: 812–18.
- Martin, N. V., and F. E. J. Fry. 1973. "Lake Opeongo: The Ecology of the Fish
 Community and of Man's Effects on It". Technical Report No. 24. Ann Arbor, MI:
 Great Lakes Fishery Commission.
- Mee, J. A., L. Bernatchez, J. D. Reist, S. M. Rogers, and E. B. Taylor. 2015. "Identifying
 Designatable Units for Intraspecific Conservation Prioritization: A Hierarchical
 Approach Applied to the Lake Whitefish Species Complex (Coregonus Spp.)". *Evolutionary Applications* 8 (5): 423–41. https://doi.org/10.1111/eva.12247.
- MAISRC. 2023. "Determining highest-risk vectors of spiny water flea spread."
 https://maisrc.umn.edu/swf-spread
- Martin, B. E., Mrnak, J. T., and M. J. Vander Zanden. 2023. Evaluating the potential role
 of predation by native fish regulating the abundance of invasive spiny water flea, *Journal of Freshwater Ecology*, 38:1.
- Mitchell, K. A., A. Challice, N. Lacombe, C. Taylor, G. Forward, T. Middel, and M.
 Ridgway. 2020. "Science and Research Assessing Recreational Angling in
 Algonquin Provincial Park". Peterborough.

- Mitchell, K., S. Luke, A. Lake, N. Lacombe, and M. Ridgway. 2017. "Science and Research Branch Information Report: A History of Fish Stocking in Algonquin Provincial Park". Ontario Ministry of Natural Resources and Forestry, Science and Research Branch, Peterborough, ON. Science and Research Technical Report TR-35. 28 p. + appendices.
- MNR. 2009. "A Fisheries Management Review for Fairy, Mary, Peninsula and Vernon
 Lakes". http://www.muskokawaterweb.ca/images/mnr/Huntsville_Lakes_2009.pdf
- MNRF. 2022. "2022 Fishing Ontario: Recreational Fishing Regulations Summary".
 https://files.ontario.ca/ndmnrf-2022-fishing-regulations-summary-en-2021-12-13.pdf
- 1527 . 2023a. "2023 Fishing Ontario: Recreational Fishing Regulations Summary".
 1528 https://www.ontario.ca/files/2023-01/mnrf-fwsb-fishing-regulations-summary-en 1529 2023-01-04.pdf

1530 ——. 2023b. "Fish ON-Line".

- 1531 https://www.lioapplications.lrc.gov.on.ca/fishonline/Index.html?viewer=FishONLine.
 1532 FishONLine&locale=en-CA.
- MOE, MNR, and MMAH. 2010. "Lakeshore Capacity Assessment Handbook: Protecting
 Water Quality in Inland Lakes". https://www.ontario.ca/document/lakeshore capacity-assessment-handbook-protecting-water-quality-inland-lakes
- 1536 Ontario Parks. 1998. "Algonquin Provincial Park Management Plan".
- 1537 https://www.algonquinpark.on.ca/pdf/management_plan.pdf
- 1538 ——. 2013. "Algonquin Park Management Plan Amendment".
- https://www.algonquinpark.on.ca/pdf/lighteningthefootprint_2013_plan_amendment.pdf
- 1541 OPG and MNR. 2018. "Madawaska River Water Management Plan". 1542 https://www.opg.com/documents/madawaska-river-water-management-plan/
- Orlova, M. I., T. W. Therriault, P. I. Antonov, and G. K. Shcherbina. 2005. "Invasion
 Ecology of Quagga Mussels (Dreissena rostriformis bugensis): A Review of
 Evolutionary and Phylogenetic Impacts". *Aquatic Ecology* 39 (4): 401–18.
 https://doi.org/10.1007/s10452-005-9010-6.
- 1547 Overdyk, L., E. Holm, S. Crawford, and R. Hanner. 2016. "Increased Taxonomic
 1548 Resolution of Laurentian Great Lakes Ichthyoplankton through DNA Barcoding: A
 1549 Case Study Comparison against Visual Identification of Larval Fishes from Stokes
 1550 Bay, Lake Huron". *Journal of Great Lakes Research* 42 (4): 812–18.

Patterson, M., J. J.H. Ciborowski, and D. R. Barton. 2005. "The Distribution and Abundance of Dreissena Species (Dreissenidae) in Lake Erie, 2002." *Journal of Great Lakes Research* 31 (Suppl. 2): 223-237.

- Paufve, M., S. A. Sethi, L. G. Rudstam, B. C. Weidel, B. F. Lantry, M. A. Chalupnicki, K.
 Dey, and M. E. Herbert. 2020. "Differentiation between Lake Whitefish and Cisco
 Eggs Based on Diameter". *Journal of Great Lakes Research* 46 (4): 1058–62.
- Pigeon, D., A. Chouinard, and L. Bernatchez. 1997. "Multiple Modes of Speciation Involved in the Parallel Evolution of Sympatric Morphotypes of Lake Whitefish (Coregonus Clupeaformis, Salmonidae)". *Evolution* 51 (1): 196–205. https://doi.org/10.1111/j.1558-5646.1997.tb02401.x.
- Pollux, B. J. A., G. van der Velde, and A. bij de Vaate. 2010. "A Perspective on Global
 Spread of Dreissena polymorpha: A Review on Possibilities and Limitations". In *The Zebra Mussel in Europe*, 45–58. Backhuys Publishers.
- Pothoven, S. A., T. O. Hook, and C. R. Roswell. 2014. "Feeding Ecology of Age-0 Lake
 Whitefish in Saginaw Bay, Lake Huron". *Journal of Great Lakes Research* 40 (1):
 148–55.
- Pothoven, S., and C. Olds. 2020. "Spatial Variation in Feeding Ecology of Age-0 Lake
 Whitefish Coregonus Clupeaformis in Lake Huron". *Journal of Freshwater Ecology*35 (1): 349–66. https://doi.org/10.1080/02705060.2020.1816228.
- 1570 Price, J. W. 1940. "Time-Temperature Relations in the Incubation of the Whitefish,
 1571 Coregonus Clupeaformis (Mitchell)". *The Journal of General Physiology*, 449–68.
- 1572 Reid, S. M., M. Parna, and J. D. Reist. 2017. "Collapse of Lake Whitefish Coregonus
 1573 Clupeaformis (Mitchill, 1818) Species Pair in Como Lake, Ontario". *Journal of*1574 *Applied Ichthyology* 33 (5): 933–39.
- 1575 Richardson, J. S., E. Taylor, D. Schluter, M. Pearson, and T. Hatfield. 2010. "Do
 1576 Riparian Zones Qualify as Critical Habitat for Endangered Freshwater Fishes?"
 1577 *Canadian Journal of Fisheries and Aquatic Sciences* 67 (7): 1197–1204.
 1578 https://doi.org/10.1139/F10-063.
- 1579 Ridgway, M., B. McMeans, and M. Wells. 2021. "The Smoke, Canoe, and Tea Lakes
 1580 Fish Movement Project in Algonquin Provincial Park". Peterborough, ON.
- Ridgway, M., and T. Middel. 2020. "From Aquatic Connectivity to Aquatic Conservation in Algonquin Provincial Park". Ontario Ministry of Natural Resources and Forestry, Science and Research Branch, Peterborough, ON. Science and Research Information Report IR-20. 41 p.
- Ridgway, M., T. Middel, and A. Bell. 2017. "Aquatic Ecology, History, and Diversity of
 Algonquin Provincial Park". Ontario Ministry of Natural Resources and Forestry,
 Science and Research Branch, Peterborough, ON. Science and Research
 Information Report IR-10. 203 p.
- Ridgway, M., T. Middel, and L. Wensink. 2018. "Aquatic Connectivity, Fish Introductions,
 and Risk Assessment for Lakes in Algonquin Provincial Park". Ontario Ministry of

- 1591 Natural Resources and Forestry, Science and Research Branch, Peterborough, ON.
 1592 Science and Research Information Report IR-13. 64 p. + append.
- Rodrigues, T. H., A. J. Chapelsky, L. E. Hrenchuk, G. R. Mushet, L.J. Chapman, and P.
 J. Blanchfield. 2022. "Behavioural Responses of a Cold-Water Benthivore to Loss of Oxythermal Habitat". *Environmental Biology of Fishes* 105 (10): 1489–1507.
 https://doi.org/10.1007/s10641-022-01335-4.
- 1597 Rogers, S. M. 2008. "COSEWIC Special Report: Designatable Units at an Appropriate
 1598 Scale for the Lake Whitefish (Coregonus clupeaformis) in Canada".
 1599 https://www.cosewic.ca/images/cosewic/pdf/Lake_Whitefish_Special_Report_2008_
 1600 e.pdf
- Sandercock, K. F. 1964. "Contribution to the Ecology of the Whitefishes Prosopium
 cylindraceum and Coregonus clupeaformis of Algonquin Park, Ontario". Master's
 thesis, University of Toronto.

Sandstrom, S., M. Rawson, and N. Lester. 2013. "Manual of Instructions for Broad-Scale
Fish Community Monitoring Using North American (NA1) and Ontario Small Mesh
(ON2) Gillnets". https://dr6j45jk9xcmk.cloudfront.net/documents/2578/stdprod103359.pdf

- Scott, W. B., and E. J. Crossman. 1998. *Freshwater Fishes of Canada*. Oakville, ON:Galt House Publications.
- Shaw, S. Bernard. 1998. *Lake Opeongo: Untold Stories of Algonquin Park's Largest Lake*. Burnstown, ON: General Store Publishing House.
- Strickland, D. 2000. "The Sad Story of Algonquin's Very Own Lake Mess Monster". In
 The Raven, edited by D. Strickland. Vol. 41. The Friends of Algonquin Park.
- 1614 The Friends of Algonquin Park. 2022. "Algonquin Park Ice Conditions". 2022.
- 1615 https://www.algonquinpark.on.ca/news/ice-
- 1616 out.php#:~:text=Algonquin%20Park%20Ice%20Out%20History&text=Given%20vari 1617 ations%20in%20winter%20and.Lake%20Opeongo%20was%20April%2025.
- Trudel, M., A. Tremblay, R. Schetagne, and J. B. Rasmussen. 2001. "Why Are Dwarf
 Fish so Small? An Energetic Analysis of Polymorphism in Lake Whitefish
 (Coregonus Clupeaformis)". *Canadian Journal of Fisheries and Aquatic Sciences* 58
- 1621 (2): 394–405. https://doi.org/10.1139/cjfas-58-2-394.
- Vuorinen, J. A., R. A. Bodaly, J. D. Reist, L. Bernatchez, and J. J. Dodson. 1993.
 "Genetic and Morphological Differentiation between Dwarf and Normal Size Forms of Lake Whitefish (Coregonus clupeaformis) in Como Lake, Ontario". *Canadian*
- 1625 Journal of Fisheries and Aquatic Sciences 50 (1): 210–16.
- 1626 https://doi.org/10.1139/f93-023.

Whitaker, D. S., and J. Wood. 2020. "An Investigation of Lake Whitefish Spawning and
Early Life History in the Allagash Watershed: Preliminary Results".
https://www.maine.gov/ifw/docs/An%20Investigation%20of%20Lake%20Whitefish%
20Spawning%20and%20Early%20Life%20History%20in%20the%20Allagash%20W
atershed_Preliminary%20Results%202020.pdf

- Wilson, K. A., E. T. Howell, and D. A. Jackson. 2006. "Replacement of Zebra Mussels by
 Quagga Mussels in the Canadian Nearshore of Lake Ontario: The Importance of
 Substrate, Round Goby Abundance, and Upwelling Frequency". *Journal of Great Lakes Research* 32 (1): 11–28. https://doi.org/10.3394/03801330(2006)32[11:ROZMBQ]2.0.CO;2.
- 1637 Wood, J. 2016. "Current Status of Lake Whitefish in Maine; an Update to MDIFW's 2001
 1638 Whitefish Assessment". https://www.maine.gov/ifw/docs/fisheries1639 reports/2016/lakewhitefish_currentstatus.pdf
- 1640 Yan, N. D., A. Blukacz, W. G. Sprules, P. K. Kindy, D. Hackett, R. E. Girard, and B. J.
- 1641 Clark. 2001. "Changes in Zooplankton and the Phenology of the Spiny Water Flea, 1642 Bythotrephes, Following Its Invasion of Harp Lake, Ontario, Canada". *Canadian*
- 1643 Journal of Fisheries and Aquatic Sciences 58 (12): 2341–50.
- 1644 https://doi.org/10.1139/cjfas-58-12-2341.
- Yan, N. D., B. Leung, M. A. Lewis, and S. D. Peacor. 2011. "The Spread, Establishment and Impacts of the Spiny Water Flea, Bythotrephes longimanus, in Temperate North America: A Synopsis of the Special Issue". *Biological Invasions* 13 (11): 2423–32.
 https://doi.org/10.1007/s10530-011-0069-9.

1649 **Personal communications**

- 1650 Challice, A. 2023. Email correspondence. January 17, 2023. Regional Aquatic1651 Ecosystem Science Specialist, MNRF.
- 1652 Colm, J. 2023. Verbal correspondence. January 27, 2023. Aquatic Biologist, Great
 1653 Lakes Laboratory for Fisheries and Aquatic Sciences, DFO.
- 1654 Drake, A. 2023. Verbal correspondence. January 27, 2023. Research Scientist, Great
 1655 Lakes Laboratory for Fisheries and Aquatic Sciences, DFO.
- 1656 Gelok, P. 2023. Verbal correspondence. February 15, 2023. Ecologist, Indigenous1657 Relations Unit, Ontario Parks.
- Hoare, J. 2023. Verbal correspondence. February 15, 2023. Acting Zone Ecologist,Algonquin Zone, Ontario Parks.
- 1660 Lacombe, N. 2023. Verbal correspondence. February 15, 2023. Acting Fisheries1661 Biologist, Algonquin Zone, Ontario Parks.

- Mandrak, N. 2023. Verbal correspondence. January 27, 2023. Professor, Department of
 Biological Sciences, University of Toronto (Scarborough).
- Middel, T. 2023. Verbal and email correspondence. January and February 2023
 (various dates). Aquatic Analyst, MNRF.
- 1666 Ridgway, M. 2023. Verbal correspondence. February 8, 2023. Research Scientist &
 1667 Director, Harkness Laboratory of Fisheries Research, MNRF.
- 1668 Wilson, C. 2023. Email correspondence. May 19, 2023. Research Scientist, MNRF